

Distribution Report Compiled in Accordance with Section 10.6(b) of the Indenture

October 8, 2015	to	January 8, 2016
January 20, 2016		
January 5, 2016		
January 8, 2016		
	January 20, 2016 January 5, 2016	January 20, 2016 January 5, 2016

The Closing Date or previous Payment Date was: October 20, 2015

(i) Portfolio:

see attached Monthly Report for all information required pursuant to Section 10.6(a)

(ii) Securities:

	Original Aggregate Outstanding Amount	Outstanding Expressed as a Dollar	Outstanding Expressed as a percentage	Outstanding Expressed as a percentage of all Notes	Principal Payable on Pay. Date	Deferred Interest Payable	Outstanding Expressed as a Dollar	Outstanding Expressed as a percentage	Outstanding Expressed as a percentage of all Notes
Aggregate Outstanding Amount of the Class A-1 Notes:	\$77,250,000.00		100.00%	39.41%	\$0.00	\$0.00	\$77,250,000.00	100.00%	39.41%
Aggregate Outstanding Amount of the Class A-2 Notes:	\$30,900,000,00		100.00%	15.77%	\$0.00	\$0.00	\$30,900,000.00	100.00%	15.77%
Aggregate Outstanding Amount of the Class B-1 Notes:	\$9.000.000.00	\$9,000,000.00	100.00%	4.59%	\$0.00	\$0.00	\$9,000,000.00	100.00%	4.59%
Aggregate Outstanding Amount of the Class B-2 Notes:	\$3,600,000.00	\$3,600,000.00	100.00%	1.84%	\$0.00	\$0.00	\$3,600,000.00	100.00%	1.84%
Aggregate Outstanding Amount of the Class C-1 Notes:	\$10,000,000.00	\$10,000,000.00	100.00%	5.10%	\$0.00	\$0.00	\$10,000,000.00	100.00%	5.10%
Aggregate Outstanding Amount of the Class C-2 Notes:	\$4,000,000.00	\$4,000,000.00	100.00%	2.04%	\$0.00	\$0.00	\$4,000,000.00	100.00%	2.04%
Aggregate Outstanding Amount of the Class D-1 Notes:	\$9,000,000.00	\$9,000,000.00	100.00%	4.59%	\$0.00	\$0.00	\$9,000,000.00	100.00%	4.59%
Aggregate Outstanding Amount of the Class D-2 Notes:	\$3,600,000.00	\$3,600,000.00	100.00%	1.84%	\$0.00	\$0.00	\$3,600,000.00	100.00%	1.84%
Aggregate Outstanding Amount of the Subordinated Notes:	\$48,650,000.00	\$48,650,000.00	100.00%	24.82%	\$0.00	\$0.00	\$48,650,000.00	100.00%	24.82%
Total Aggregate Outstanding Amount of Notes:	\$196,000,000.00	\$196,000,000.00		100.00%	\$0.00	\$0.00	\$196,000,000.00		100.00%
	Spread	LIBOR		Interest Rate		Interest Amount			
Interest Distribution Amount for the Class A-1 Notes:	1.50000%	0.31715%		1.81715%		\$358,735.70			
Interest Distribution Amount for the Class A-2 Notes:	1.50000%	0.31715%		1.81715%		\$143,494.28			
Interest Distribution Amount for the Class B-1 Notes:	3.25000%	0.31715%		3.56715%		\$82,044.45			
Interest Distribution Amount for the Class B-2 Notes:	3.25000%	0.31715%		3.56715%		\$32,817.78			
Interest Distribution Amount for the Class C-1 Notes:	4.25000%	0.31715%		4.56715%		\$116,716.06			
Interest Distribution Amount for the Class C-2 Notes:	4.25000%	0.31715%		4.56715%		\$46,686.42			
Interest Distribution Amount for the Class D-1 Notes:	5.25000%	0.31715%		5.56715%		\$128,044.45			
Interest Distribution Amount for the Class D-2 Notes:	5.25000%	0.31715%		5.56715%		\$51,217.78			
Aggregate Interest Distribution to above Noteholders						\$959,756.91			

(iv) the amounts payable pursuant to each clause of Section 11.1(a)(i) and each clause of Section 11.1(a)(ii) or each clause of Section 11.1(a)(iii), as applicable, on the related Payment Date;

following order of priority:

APPLICATION OF MONIES

Section 11.1 Disbursements of Monies from Payment Account (#170621-200) Interest Proceeds \$2,895,426.62 Running Balance (a) Notwithstanding any other provision herein, but subject to the other sub-Sections of this Section11.1 and to Section 13.1, on each Payment Date, the Trustee shall disburseamounts transferred from the Collection Account to the Payment Account pursuant to Section 10.2 in accordance with the following priorities (the "Priority of Payments"); provided that, unless an Enforcement Event has occurred and is continuing, (x) amounts transferred from the Interest Collection Subaccount shall be applied solely in accordance with Section 11.1(a)(i); and (y) amounts transferred from Principal Collection Subaccount shall be applied solely in accordance with Section 11.1(a)(ii). (i) On each Payment Date, unless an Enforcement Event has occurred and is continuing, Interest Proceeds on deposit in the Collection Account, to the extent received on or before the related Determination Date and that are transferred into the Payment Account, shall be applied in the



Distribution Report Compiled in Accordance with Section 10.6(b) of the Indenture

(A)	(1) first, to the payment of Taxes and government fees owing by the Issuer, if any, and (2) second, to the payment of the accrued and unpaid Administrative Expenses, in the priority	\$0.00	\$0.00	\$2,895,426.62
	stated in the definition thereof, up to the Administrative Expense Cap (except as otherwise expressly provided in connection with any Optional Redemption or Tax Redemption); provided that the aggregate amount of Administrative Expenses paid from the Supplemental Expense Reserve Account (together with any Administrative Expenses paid pursuant to this Section 11.1 (a)(i)(A). Section 11.1 (a)(ii)(A) and Section 11.1 (a)(iii)(A) and Section 11.1 (a)(iii)(A) on any four consecutive Payment Dates shall not exceed the Administrative Expense Cap in the aggregate for such four consecutive Payment Dates;	\$29,578 <i>.</i> 27	\$29,578.27	\$2,865,848.35
(B)	to the payment of the Senior Collateral Management Fee, if any, due and payable to the Collateral Manager pursuant to the Collateral Management Agreement (together with interest on any portion of any due and payable Senior Collateral Management Fee that was not paid on any previous Payment Date due to insufficient Interest Proceeds or Principal Proceeds (and such fee was not voluntarily waived by the Collateral Manager), at the rate of LIBOR per annum (calculated on the basis of the basis of the actual number of days elapsed in the applicable Interest Accrual Period divided by 360));	\$0.00	\$0.00	\$2,865,848.35
(C)	to the payment, on a <i>pro rata</i> basis (based on amounts due to each such Pari Passu Class), of accrued and unpaid interest on the Class A Notes;	\$502,229.97	\$502,229.97	\$2,363,618.37
(D)	to the payment, on a <i>pro rata</i> basis (based on amounts due to each such Pari Passu Class), of accrued and unpaid interest on the Class B Notes;	\$114,862.23	\$114,862.23	\$2,248,756.14
(E)	on or after the Effective Date, if either of the Class A/B Coverage Tests is not satisfied on the related Determination Date, to make payments in accordance with the Note Payment Sequence to the extert necessary to cause all Class A/B Coverage Tests that are applicable on such Payment Date to be satisfied on a pro forma basis after giving effect to all payments pursuant to this clause (E);	\$0.00	\$0.00	\$2,248,756.14
(F)	to the payment, on a <i>pro rata</i> basis (based on amounts due to each such Pari Passu Class), of accrued and unpaid interest (excluding Deferred Interest but including interest on Deferred Interest) on the Class C Notes;	\$163,402.48	\$163,402.48	\$2,085,353.67
(G)	to the payment, on a <i>pro rata</i> basis (based on amounts due to each such Pari Passu Class), of any Deferred Interest on the Class C Notes;	\$0.00	\$0.00	\$2,085,353.67
(H)	on or after the Effective Date, if either of the Class C-1 Coverage Tests is not satisfied on the related Determination Date, to make payments in accordance with the Note Payment Sequence to the extent necessary to cause all Class C-1 Coverage Tests that are applicable on such Payment Date to be satisfied on a pro forma basis after giving effect to all payments pursuant to this clause (H);	\$0.00	\$0.00	\$2,085,353.67
(I)	to the payment, on a <i>pro rata</i> basis (based on amounts due to each such Pari Passu Class), of accrued and unpaid interest (excluding Deferred Interest but including interest on Deferred Interest) on the Class D Notes; and	\$179,262.23	\$179,262.23	\$1,906,091.44
(J)	to the payment, on a <i>pro rata</i> basis (based on amounts due to each such Pari Passu Class), of any Deferred Interest on the Class D Notes;	\$0.00	\$0.00	\$1,906,091.44
(K)	on or after the Effective Date, if either of the Class D-1 Coverage Tests is not satisfied on the related Determination Date, to make payments in accordance with the Note Payment Sequence to the extent necessary to cause all Class D-1 Coverage Tests that are applicable on such Payment Date to be satisfied on a pro forma basis after giving effect to all payments pursuant to this clause (K);	\$0.00	\$0.00	\$1,906,091.44
(L)	if, with respect to any Payment Date following the Effective Date, either (x) Moody's has not yet confirmed its Initial Rating of the Secured Notes pursuant to Section 7.18(e) (unless the	\$0.00	\$0.00	\$1,906,091.44



(ii)

Distribution Report Compiled in Accordance with Section 10.6(b) of the Indenture

	Issuer or the Collateral manager has provided a Passing Report to Moody's) or (y) S&P has not yet confirmed satisifaction of the S&P Rating Condition pursuant to Section 7.18(e), amounts available for distribution pursuant to this clause (L) shall be used for either (1) the purchase of Collateral Obligations until the Moody's Rating Condition and/or the S&P Rating Condition, as applicable, is satisfied, or (2) application in accordance with the Note Payment Sequence on such Payment Date in an amount sufficient to satisfy the Moody's Rating Condition and/or the S&P Rating Condition, as applicable;			
(M)	following the Non-Call Period, to pay the amounts referred to in clause $(J)(1)(i)$ of Section 11.1(a)(ii), but only to the extent not paid in full thereunder;	\$0.00	\$0.00	\$1,906,091.44
(N)	on or after the Effective Date and during the Reinvestment Period, if the Interest Diversion Test is not satisfied on the related Determination Date, to the Collection Account as Principal Proceeds for the purchase of additioant Collateral Obligations, an amount equal to the lesser of (1) the minimum amount that needs to be added to the Adjusted Collateral Principal Amount in order to cause the Interest Diversion Test to be satisfied and (2) 50% of the remaining Interest Proceeds;	\$0.00	\$0.00	\$1,906,091.44
(0)	to the payment of (1) first, the Subordinated Collateral Management Fee, if any, due and payable to the Collateral Manager pursuant to the Collateral Management Agreement (together with interest on any portion of any due and payable Subordinated Collateral Management Fee that was not paid on any previous Payment Date due to insufficient Interest Proceeds or Principal Proceeds (and such fee was not voluntarily deterred or waived by the Collateral Manager), at the rate of LIGOR eer annum (calculated on the basis of the actual number of dave elapsed in the	\$0.00	\$0.00	\$1,906,091.44
	applicable Interest Accrual Period divied by 360()); and (2) second, at the election of the Collateral Manager, to the payment of any previously deferred Subordinated Collateral Management Fees, the deferred of which has been rescinded by the Collateral Manager, unli such amount has been paid in full (together with interest on such previously deferred Subordinated Collateral Management Fees (to the extent not voluntarity waived by the Collateral Management Fees (to the extent not voluntarity waived by the Collateral Manager), at the rate of LIBOR per annum (calculated on the basis of the actual number of days elapsed in the applicable in the Interest Accrual Period divided by 360());	\$0.00	\$0.00	\$1,906,091.44
(P)	to the payment (in the same manner and order of priority stated therein) of any Administrative Expenses not paid pursuant to clause (A)(2) above due to the limitation contained therein;	\$0.00	\$0.00	\$1,906,091.44
(Q)	to the Supplemental Expense Reserve Account, an amount equal to the minimum amount necessary in order to cause the amount on deposit in the Supplemental Expense Reserve Account to equal the Supplemental Expense Reserve Amount (determined as of the related Determination Date);	\$31.53	\$31.53	\$1,906,059.90
(R)	to the payment of the Holders of the Subordinated Notes, on a pro rata basis, until such Holders have realized a Subordinated Notes Internal Rate of Return of 15%; and	\$1,906,059.90	\$1,906,059.90	\$0.00
(S)	any remaining Interest Proceeds, shall be paid as follows: (1) 20% of such remaining Interest Proceeds to the Collateral Manager as the Incentive Collateral Management Fee, if the Incentive Collateral Managerment Fee is due and payable to the Collateral Manager pusuant to the Collateral Managerment Agreement ad (2) 80% of such remaining Interest Proceeds to the Holders of the Subordinated Notes as interest, on a pro rata basis.	\$0.00	\$0.00	\$0.00

		Principal Proceeds (less committed Trade Plans to reinvest in Collateral Obligations)	\$3,733,759.24 \$0.00
Section 11.1 On each Payment D	Date, Principal Proceeds with respect to the related Due Period Disbursements of Monies from Payment Account (#170621-200)		\$3,733,759.24
	Disbulsements of momes non-rayment Account (#17021-200)	Run	nning Balance
(a)	Notwithstanding any other provision herein, but subject to the other sub-Sections of this		
	Section11.1 and to Section 13.1, on each Payment Date, the Trustee shall disburseamounts		
	transferred from the Collection Account to the Payment Account pursuant to Section 10.2 in		

accordance with the following priorities (the "Priority of Payments"); provided that, unless an Enforcement Event has occurred and is continuing, (x) amounts transferred from the Interest Collection Subaccount shall be applied solely in accordance with Section 11.1(a)(i); and (y) amounts transferred from Principal Collection Subaccount shall be applied solely in accordance with Section 11.1(a)(ii).

On each Payment Date, unless an Enforcement Event has occurred and is continuing, Principal Proceeds on deposit in the Collection Account, that are received on or before the related Determination Date and that are transferred into the Payment Account (which will not include (i) amounts required to meet funding requirements with respect to Delayed Drawdown Collateral Obligations and Revolving Collateral Obligations that are deposited in the Revolver Funding Account, (ii) during the Reirvestment Period, Principal Proceeds that have previously been reirvested in Collateral Obligations or Principal Proceeds which the Issuer



Distribution Report Compiled in Accordance with Section 10.6(b) of the Indenture

has entered into sny commitment to reinvest in Collateral Obligations or (iii) after the Reinvestment Period, Post-Reinvestment Principal Proceeds that have previously been reinvested Post-Reinvestment Collateral Obligations) shall be applied in the following order of priority:

(A)	to pay amounts referred to in clauses (A) through (D) of Section 11.1(a)(i) (and in the same manner and order of priority stated therein), but only to the extent not paid in full thereunder; provided that the aggregate amount of Administrative Expenses paid from the Supplemental Expense Reserve Account (together with any Administrative Expenses paid pursuant to Section 11.1(a)(i)(A), this Section 11.1(a)(i)(A) and Section 11.1(a)(III)(A)) on any four consecutive Payment Dates shall not exceed the Administrative Expense Cap in the aggregate for such four consecutive Payment Dates;	\$0.00	\$0.00	\$3,733,759.24
(B)	to pay the amounts referred to in Section 11.1(a)(i)(E) but only to the extent not paid in full thereunder and to the extent necessary to cause Coverage Tests that are applicable on such Payment Date with respect to the Class A-1 Notes and the Class B-1 Notes to be met as of the related Determination Date on a pro forma basis after giving effect to any payments made through this clause (B);	\$0.00	\$0.00	\$3,733,759.24
(C)	to pay the amounts referred to in Section 11.1(a)(i)(F) to the extent not paid in full thereunder, only to the extent that the Class C-1 Notes are the Controlling Class;	\$0.00	\$0.00	\$3,733,759.24
(D)	to pay the amounts referred to in Section 11.1(a)(i)(G) to the extent not paid in full thereunder, only to the extent that the Class C-1 Notes are the Controlling Class;	\$0.00	\$0.00	\$3,733,759.24
(E)	to pay the amounts referred to in Section 11.1(a)(i)(H) but only to the extent not paid in full thereunder and to the extent necessary to cause the Coverage Tests that are applicable on such Payment Date with respect to the Class C-1 Notes to be met as of the related Determination Date;	\$0.00	\$0.00	\$3,733,759.24
(F)	to pay the amounts referred to in Section 11.1(a)(i)(i) to the extent not paid in full thereunder, only to the extent that the Class D-1 Notes are the Controlling Class;	\$0.00	\$0.00	\$3,733,759.24
(G)	to pay the amounts referred to in Section 11.1(a)(i)(J) to the extent not paid in full thereunder, only to the extent that the Class D-1 Notes are the Controlling Class;	\$0.00	\$0.00	\$3,733,759.24
(H)	to pay the amounts referred to in Section 11.1(a)(i)(K) but only to the extent not paid in full thereunder and to the extent necessary to cause the Coverage Tests that are applicable on such Payment Date with respect to the Class D-1 Notes to be met as of the related Determination Date;	\$0.00	\$0.00	\$3,733,759.24
()	with respect to any Payment Date following the Effective Date, if after the application of amounts referred to in Section 11.1(a)(I)(L) either (λ) Moody's has not yet confirmed its Initial Rating of the Secured Notes pursuant to Section 7.18(e) (unless the Issuer or the Collateral manager has provided a Passing Report to Moody's) or (y) S&P has not yet confirmed satisflaction of the S&P Rating Condition pursuant to Section 7.18(e), mounts available for distribution pursuant to this clause (I) shall be used for application in accordance with the Note Payment Sequence on such Payment Date in an amolunt sufficent to satisfy the Moody's Rating Condition pursuant; a section 3.18(e), application in accordance with the Moody's Rating Condition undor the S&P Rating Condition, as applicable;	\$0.00	\$0.00	\$3,733,759.24
(J)	(1) if such Payment Date is a Redemption Date, (i) first, to make payments in accordance	\$0.00	\$0.00	\$3,733,759.24
	with the Note Payment Sequence and (ii) second, to pay any Make-Whole Payment due and payable in connection therewith, and (2) on any other Payment Date, to make payments in the amount of the Special Redemption Amount, if any, at the election of the Collateral Manager, in accordance with the Note Payment Sequence;	\$0.00	\$0.00	\$3,733,759.24
(K)	(1) during the Reinvestment Period, at the discretion of the Collateral Manager, to the Collection Account as Principal Proceeds to invest in Eligible Investments (pending the purchase of additional Collateral Obligations) and/or to the purchase of additional Collateral Obligations and (2) after the Reinvestment Period, in the case of Post-Reinvestment	\$3,733,759.24	\$3,733,759.24	\$0.00



Distribution Report Compiled in Accordance with Section 10.6(b) of the Indenture

	Principal Proceeds, at the discretion of the Collateral Mnager, to the Collection Account as Principal Proceeds to invest in Eligible Investments (pending the purchase of Post-Reinvestment Collateral Obligations) and/or to the purchase of Post-Reinvestment Collateral Obligations;		\$0.00	\$0.00	\$0.00
(L)	after the Reinvestment Period, to make payments in accordance with the Note Payment Sequence;		\$0.00	\$0.00	\$0.00
(M)	after the Reinvestment Period, to pay the amounts referred to in Section 11.1(a)(i)(O) only to the extent not already paid (in the same manner and order of priority stated therin):		\$0.00	\$0.00	\$0.00
(N)	after the Reinvestment Period, to pay the amounts referred to in Section 11.1(a)(i)(P) only to the extent not already paid (in the same manner and order of priority stated therin):		\$0.00	\$0.00	\$0.00
(0)	after the Reinvestment Period, to the payment of the Holders of the Subordinated Notes, on a pro rata basis, until such Holders have realized a Subordinated Notes Internal Rate of Return of 15%;		\$0.00	\$0.00	\$0.00
(P)	after the Reinvestment Period, any remaining Principal Proceeds shal be paid as follows: (1) 20% of such remaining Principal Proceeds to the Collateral Manager as the Incentive Collateral Management Fee, if the Incentive Collateral Management Fee is due and payable to the Collateral Manager pursuant to the Collateral Management Agreement and (2) 80% of such remaining Principal Proceeds to the Holders of the Subordinated Notes, on a pro rata basis, until the Aggregate Outstanding Amount of the Subordinated Notes is reduced to zero; and		\$0.00 \$0.00	\$0.00 \$0.00	\$0.00 \$0.00
(Q)	to pay the balance to the Issuer.		\$0.00	\$0.00	\$0.00
(A)	the Balance on deposit in the Collection Account at the end of the related Collection Period (or, with respect to the Interest Collection Subaccount, the next Business Day);	\$6,629,185.86			
(B)	the amounts payable from the Collection Account to the Payment Account, in order to make payments pursuant to Section 11.1(a)(ii) and Section 11.1(a)(iii) on the next Payment Date (net of amounts which the Collateral Manager intends to re-invest in additional Collateral Obligations pursuant to Article XII); and	\$6,629,185.86			
(C)	the Balance remaining in the Collection Account immediately after all payments and deposits to be made on such Payment Date; and	\$3,733,759.24			

(vi) such other information as the Collateral Manager may reasonably request.

(v) for the Collection Acount:

Interest Rate Notice	Compiled in Accordance with	h Section 10.6(c)		
The Senior Note Interest Ra the next Payment Date	ate for each Class or Sub-Class of Ser	nior Notes, in each case for the Interest	Period proceeding	
3 Month Libor		0.62380%		
Actual # of Days		91		
Class	Principal Amount	Spread	3 month Libor Rate	Interest Rate
Class	Allount	Spread		Kale
Class A-1 Notes:	\$77,250,000.00	1.50000%	0.62380%	2.12380%
Class A-2 Notes:	\$30,900,000.00	1.50000%	0.62380%	2.12380%
Class B-1 Notes:	\$9,000,000.00	3.25000%	0.62380%	3.87380%
Class B-2 Notes:	\$3,600,000.00	3.25000%	0.62380%	3.87380%
Class C-1 Notes:	\$10,000,000.00	4.25000%	0.62380%	4.87380%
Class C-2 Notes:	\$4,000,000.00	4.25000%	0.62380%	4.87380%
Class D-1 Notes:	\$9,000,000.00	5.25000%	0.62380%	5.87380%
Class D-2 Notes:	\$3.600.000.00	5.25000%	0.62380%	5.87380%

US bank. Five Star Service Guaranteed Distribution Report Compiled in Accordance with Section 10.6(b) of the Indenture

\$147,350,000.00



KCAP Senior Funding I, LLC

Monthly Report

As of January 8, 2016



Global Corporate Trust Services *www.usbank.com/cdo*



KCAP Senior Funding I, LLC Table of Contents As of : 1/8/2016 Next Payment: 1/20/2016



Report Name	Page	Report Name	Page
Executive Summary	3	Cov-Lite Loans Report	33
Overcollateralization Ratio Test	4	First Lien Last Out Report	34
Interest Diversion Test	5	Participation Report	35
Interest Coverage Test	6	LIBOR Floor Report	36
Concentration Limitations Report	7	Moody's Rating Change Report	39
Detail of Assets Report	9	Moody's Credit Estimate Report	40
Collateral Attributes Report	12	S&P Credit Estimate Report	41
Collateral Purchased Report	14	Moody's Diversity Report	42
Collateral Sold Report	15	Maximum Moody's Weighted Average Rating Factor Report	48
Cash Summary Report	16	Minimum Weighted Average Coupon Report	51
Defaulted Collateral Detail	17	Minimum Weighted Average Spread Report	52
Stated Maturity Report	18	Weighted Average Life Report	55
Discount Obligations Report	19	Minimum Weighted Average Moody's Recovery Rate Report	58
Assets Rated Caa1 or Lower	20	Minimum Weighted Average S&P Recovery Rate Report	61
Assets Rated CCC+ or Lower	21	S&P CDO Monitor	64
Non US Obligors Report	22	Confirmation Pursuant to Section 10.6(a)(xviii)	65
Obligor Concentration Report	23	Section 10.6 (e) Noteholder Report Statement	66
S&P Industry Category Report	25	Disclaimer	67
Revolver and Delayed Draw Report	32		



KCAP Senior Funding I, LLC Executive Summary As of: 1/8/2016 Next Payment: 1/20/2016



Deal		Summa	rv		Notes	Principal	Interest	Project
2001		Cumina			Detail	Balance	Rate	Inter
				1				
Collateral Manager: KCAP Financial, Inc.	Calculation Da	ate:		01/08/2016	KCAP 2013-1A A	77,250,000.00	1.82	358,735.
Contact: Bill C. Galligan	Next Payment	Date:		01/20/2016	KCAP 2013-1A A2	30,900,000.00	1.82	143,494.
Closing Date: 06/18/2013	-				KCAP 2013-1A B	9,000,000.00	3.57	82,044.
End of Reinvest: 07/20/2017	Principal Amo	unt:	\$193,	318,990.54	KCAP 2013-1A B2	3,600,000.00	3.57	32,817.
Stated Maturity: 07/22/2024	Proceeds:		\$3,	733,759.24	KCAP 2013-1A C	10,000,000.00	4.57	116,716.
Trustee: US Bank Corp Trust Services	Totals:		\$197,	052,749.78	KCAP 2013-1A C2	4,000,000.00	4.57	46,686.
Account Manager: John Delaney					KCAP 2013-1A D	9.000.000.00	5.57	128,044.
Analyst: Megan Chappell	Interest Collect	ction Account	\$2,8	395,426.62	KCAP 2013-1A D2	3,600,000.00	5.57	51,217.
	Principal Colle	ection Account	\$3.7	733,759.24	KCAP 2013-1A SUB	48,650,000.00	0.00	0.
	Revolver Fund	ding Account	\$3	360,000.00		10,000,000.00	0.00	0.
	Ramp Up Acc	-		\$0.00		196,000,000.00		959,756.9
						190,000,000.00		959,750.5
Collateral	Current	1/8/2016		12/2/2015				
Collateral Test Description	Current Threshold	1/8/2016 Current	Result	12/2/2015 Prior				
			Result					
Test Description			Result					
Test Description Collateral Quality Tests	Threshold	Current		Prior				
Test Description Collateral Quality Tests Moody's Diversity Test	Threshold 33	Current 39	Passed	Prior 40				
Test Description Collateral Quality Tests Moody's Diversity Test Maxmum Moody's Weighted Average Rating Factor Test	Threshold 33 3300	<i>Current</i> 39 3281	Passed Passed	Prior 40 3289				
Test Description Collateral Quality Tests Moody's Diversity Test Maxmum Moody's Weighted Average Rating Factor Test Minimum Weighted Average Coupon Test	Threshold 33 3300 5.2500%	<i>Current</i> 39 3281 9.7500%	Passed Passed Passed	40 3289 9.7500%				
Test Description Collateral Quality Tests Moody's Diversity Test Maxmum Moody's Weighted Average Rating Factor Test Minimum Weighted Average Coupon Test Minimum Weighted Average Spread Test	Threshold 33 3300 5.2500% 5.3333%	39 3281 9.7500% 5.4148%	Passed Passed Passed Passed	40 3289 9.7500% 5.3333%				
Test Description Collateral Quality Tests Moody's Diversity Test Maxmum Moody's Weighted Average Rating Factor Test Minimum Weighted Average Coupon Test Minimum Weighted Average Spread Test Weighted Average Life Test	Threshold 33 3300 5.2500% 5.3333% 5.75	39 3281 9.7500% 5.4148% 4.57	Passed Passed Passed Passed Passed	40 3289 9.7500% 5.3333% 4.58				
Test Description Collateral Quality Tests Moody's Diversity Test Maxmum Moody's Weighted Average Rating Factor Test Minimum Weighted Average Coupon Test Minimum Weighted Average Spread Test Weighted Average Life Test Minimum Weighted Average Moody's Recovery Rate Test	33 3300 5.2500% 5.3333% 5.75 39.0	39 3281 9.7500% 5.4148% 4.57 49.5	Passed Passed Passed Passed Passed Passed	40 3289 9.7500% 5.3333% 4.58 49.4				
Test Description Collateral Quality Tests Moody's Diversity Test Maxmum Moody's Weighted Average Rating Factor Test Minimum Weighted Average Coupon Test Minimum Weighted Average Spread Test Weighted Average Life Test Minimum Weighted Average Moody's Recovery Rate Test Minimum Weighted Average S&P A-1 Recovery Rate Test	33 3300 5.2500% 5.3333% 5.75 39.0 35.0 35.0	39 3281 9.7500% 5.4148% 4.57 49.5 40.9	Passed Passed Passed Passed Passed Passed Passed	40 3289 9.7500% 5.3333% 4.58 49.4 40.7				
Test Description Collateral Quality Tests Moody's Diversity Test Maxmum Moody's Weighted Average Rating Factor Test Minimum Weighted Average Coupon Test Minimum Weighted Average Spread Test Weighted Average Life Test Minimum Weighted Average Moody's Recovery Rate Test Minimum Weighted Average S&P A-1 Recovery Rate Test Minimum Weighted Average S&P B-1 Recovery Rate Test	Threshold 33 3300 5.2500% 5.3333% 5.75 39.0 35.0 39.0	39 3281 9.7500% 5.4148% 4.57 49.5 40.9 49.5	Passed Passed Passed Passed Passed Passed Passed Passed	40 3289 9.7500% 5.3333% 4.58 49.4 40.7 49.4				
Test Description Collateral Quality Tests Moody's Diversity Test Maxmum Moody's Weighted Average Rating Factor Test Minimum Weighted Average Coupon Test Minimum Weighted Average Spread Test Weighted Average Life Test Minimum Weighted Average Moody's Recovery Rate Test Minimum Weighted Average S&P A-1 Recovery Rate Test Minimum Weighted Average S&P B-1 Recovery Rate Test Minimum Weighted Average S&P C-1 Recovery Rate Test	Threshold 33 3300 5.2500% 5.3333% 5.75 39.0 35.0 39.0 44.0	Current 39 3281 9.7500% 5.4148% 4.57 49.5 40.9 49.5 54.9	Passed Passed Passed Passed Passed Passed Passed Passed	40 3289 9.7500% 5.3333% 4.58 49.4 40.7 49.4 54.8				
Test Description Collateral Quality Tests Moody's Diversity Test Maxmum Moody's Weighted Average Rating Factor Test Minimum Weighted Average Coupon Test Minimum Weighted Average Spread Test Weighted Average Life Test Minimum Weighted Average Moody's Recovery Rate Test Minimum Weighted Average S&P A-1 Recovery Rate Test Minimum Weighted Average S&P B-1 Recovery Rate Test Minimum Weighted Average S&P C-1 Recovery Rate Test Minimum Weighted Average S&P D-1 Recovery Rate Test	Threshold 33 3300 5.2500% 5.3333% 5.75 39.0 35.0 39.0	39 3281 9.7500% 5.4148% 4.57 49.5 40.9 49.5	Passed Passed Passed Passed Passed Passed Passed Passed	40 3289 9.7500% 5.3333% 4.58 49.4 40.7 49.4				
Test Description Collateral Quality Tests Moody's Diversity Test Maxmum Moody's Weighted Average Rating Factor Test Minimum Weighted Average Coupon Test Minimum Weighted Average Spread Test Weighted Average Life Test Minimum Weighted Average Moody's Recovery Rate Test Minimum Weighted Average S&P A-1 Recovery Rate Test Minimum Weighted Average S&P B-1 Recovery Rate Test Minimum Weighted Average S&P D-1 Recovery Rate Test Coverage Tests	33 3300 5.2500% 5.3333% 5.75 39.0 35.0 39.0 44.0 48.7	39 3281 9.7500% 5.4148% 4.57 49.5 40.9 49.5 54.9 61.2	Passed Passed Passed Passed Passed Passed Passed Passed Passed	40 3289 9.7500% 5.3333% 4.58 49.4 40.7 49.4 54.8 61.2				
Test Description Collateral Quality Tests Moody's Diversity Test Maxmum Moody's Weighted Average Rating Factor Test Minimum Weighted Average Coupon Test Minimum Weighted Average Spread Test Weighted Average Life Test Minimum Weighted Average Moody's Recovery Rate Test Minimum Weighted Average S&P A-1 Recovery Rate Test Minimum Weighted Average S&P B-1 Recovery Rate Test Minimum Weighted Average S&P D-1 Recovery Rate Test Minimum Weighted Average S&P D-1 Recovery Rate Test Coverage Tests Class A/B Overcollateralization Ratio Test	Threshold 33 3300 5.2500% 5.3333% 5.75 39.0 35.0 39.0 44.0 48.7 147.00%	39 3281 9.7500% 5.4148% 4.57 49.5 40.9 49.5 54.9 61.2 163.19%	Passed Passed Passed Passed Passed Passed Passed Passed Passed	40 3289 9.7500% 5.3333% 4.58 49.4 40.7 49.4 54.8 61.2 163.16%				
Test Description Collateral Quality Tests Moody's Diversity Test Maxmum Moody's Weighted Average Rating Factor Test Minimum Weighted Average Coupon Test Minimum Weighted Average Coupon Test Weighted Average Spread Test Weighted Average Life Test Minimum Weighted Average Moody's Recovery Rate Test Minimum Weighted Average Moody's Recovery Rate Test Minimum Weighted Average S&P A-1 Recovery Rate Test Minimum Weighted Average S&P B-1 Recovery Rate Test Minimum Weighted Average S&P D-1 Recovery Rate Test Minimum Weighted Average S&P D-1 Recovery Rate Test Coverage Tests Class A/B Overcollateralization Ratio Test Class C-1 Overcollateralization Ratio Test	Threshold 33 3300 5.2500% 5.3333% 5.75 39.0 35.0 39.0 44.0 48.7 147.00% 132.00%	39 3281 9.7500% 5.4148% 4.57 49.5 40.9 49.5 54.9 61.2 163.19% 146.24%	Passed Passed Passed Passed Passed Passed Passed Passed Passed Passed	40 3289 9.7500% 5.3333% 4.58 49.4 40.7 49.4 54.8 61.2 163.16% 146.21%				
Test Description Collateral Quality Tests Moody's Diversity Test Maxmum Moody's Weighted Average Rating Factor Test Minimum Weighted Average Coupon Test Minimum Weighted Average Spread Test Weighted Average Life Test Minimum Weighted Average Moody's Recovery Rate Test Minimum Weighted Average S&P A-1 Recovery Rate Test Minimum Weighted Average S&P B-1 Recovery Rate Test Minimum Weighted Average S&P D-1 Recovery Rate Test Minimum Weighted Average S&P D-1 Recovery Rate Test Coverage Tests Class A/B Overcollateralization Ratio Test Class C-1 Overcollateralization Ratio Test Class D-1 Overcollateralization Ratio Test	Threshold 33 3300 5.2500% 5.3333% 5.75 39.0 35.0 39.0 44.0 48.7 147.00% 132.00% 124.00%	Current 39 3281 9.7500% 5.4148% 4.57 49.5 40.9 49.5 54.9 61.2 163.19% 146.24% 133.73%	Passed Passed Passed Passed Passed Passed Passed Passed Passed Passed Passed Passed	40 3289 9.7500% 5.3333% 4.58 49.4 40.7 49.4 54.8 61.2 163.16% 146.21% 133.71%				
Test Description Collateral Quality Tests Moody's Diversity Test Maxmum Moody's Weighted Average Rating Factor Test Minimum Weighted Average Coupon Test Minimum Weighted Average Spread Test Weighted Average Life Test Minimum Weighted Average Moody's Recovery Rate Test Minimum Weighted Average S&P A-1 Recovery Rate Test Minimum Weighted Average S&P A-1 Recovery Rate Test Minimum Weighted Average S&P B-1 Recovery Rate Test Minimum Weighted Average S&P D-1 Recovery Rate Test Minimum Weighted Average S&P D-1 Recovery Rate Test Coverage Tests Class A/B Overcollateralization Ratio Test Class D-1 Overcollateralization Ratio Test Interest Diversion test	Threshold 33 3300 5.2500% 5.3333% 5.75 39.0 35.0 39.0 44.0 48.7 147.00% 132.00% 124.00% 125.00%	Current 39 3281 9.7500% 5.4148% 4.57 49.5 40.9 49.5 54.9 61.2 163.19% 146.24% 133.73%	Passed Passed Passed Passed Passed Passed Passed Passed Passed Passed Passed Passed Passed Passed	40 3289 9.7500% 5.3333% 4.58 49.4 40.7 49.4 54.8 61.2 163.16% 146.21% 133.71% 133.71%				
Test Description Collateral Quality Tests Moody's Diversity Test Maxmum Moody's Weighted Average Rating Factor Test Minimum Weighted Average Coupon Test Minimum Weighted Average Spread Test Weighted Average Life Test Minimum Weighted Average Moody's Recovery Rate Test Minimum Weighted Average S&P A-1 Recovery Rate Test Minimum Weighted Average S&P B-1 Recovery Rate Test Minimum Weighted Average S&P D-1 Recovery Rate Test Minimum Weighted Average S&P D-1 Recovery Rate Test Coverage Tests Class A/B Overcollateralization Ratio Test Class C-1 Overcollateralization Ratio Test Class D-1 Overcollateralization Ratio Test Interest Diversion test Event of Default	Threshold 33 3300 5.2500% 5.3333% 5.75 39.0 35.0 39.0 44.0 48.7 147.00% 132.00% 124.00% 125.00% 100.00%	Current 39 3281 9.7500% 5.4148% 4.57 49.5 40.9 49.5 54.9 61.2 163.19% 146.24% 133.73% 133.73% 182.20%	Passed Passed Passed Passed Passed Passed Passed Passed Passed Passed Passed Passed Passed Passed Passed	40 3289 9.7500% 5.3333% 4.58 49.4 40.7 49.4 54.8 61.2 163.16% 146.21% 133.71% 133.71% 132.17%				
Test Description Collateral Quality Tests Moody's Diversity Test Maxmum Moody's Weighted Average Rating Factor Test Minimum Weighted Average Coupon Test Minimum Weighted Average Spread Test Weighted Average Life Test Minimum Weighted Average Moody's Recovery Rate Test Minimum Weighted Average S&P A-1 Recovery Rate Test Minimum Weighted Average S&P A-1 Recovery Rate Test Minimum Weighted Average S&P B-1 Recovery Rate Test Minimum Weighted Average S&P D-1 Recovery Rate Test Coverage Tests Class A/B Overcollateralization Ratio Test Class D-1 Overcollateralization Ratio Test Interest Diversion test Event of Default Class A/B Interest Coverage Test	Threshold 33 3300 5.2500% 5.3333% 5.75 39.0 35.0 39.0 44.0 48.7 147.00% 132.00% 124.00% 125.00% 100.00% 150.00%	Current 39 3281 9.7500% 5.4148% 4.57 49.5 40.9 49.5 54.9 61.2 163.19% 146.24% 133.73% 133.73% 182.20% 464.41%	Passed Passed Passed Passed Passed Passed Passed Passed Passed Passed Passed Passed Passed Passed Passed Passed	40 3289 9.7500% 5.3333% 4.58 49.4 40.7 49.4 54.8 61.2 163.16% 146.21% 133.71% 133.71% 133.71% 132.17%				
Test Description Collateral Quality Tests Moody's Diversity Test Maxmum Moody's Weighted Average Rating Factor Test Minimum Weighted Average Coupon Test Minimum Weighted Average Spread Test Weighted Average Life Test Minimum Weighted Average Moody's Recovery Rate Test Minimum Weighted Average S&P A-1 Recovery Rate Test Minimum Weighted Average S&P A-1 Recovery Rate Test Minimum Weighted Average S&P D-1 Recovery Rate Test Minimum Weighted Average S&P D-1 Recovery Rate Test Coverage Tests Class A/B Overcollateralization Ratio Test Class C-1 Overcollateralization Ratio Test Class D-1 Overcollateralization Ratio Test Interest Diversion test Event of Default Class A/B Interest Coverage Test Class C-1 Interest Coverage Test	Threshold 33 3300 5.2500% 5.3333% 5.75 39.0 35.0 39.0 44.0 48.7 147.00% 132.00% 124.00% 125.00% 150.00% 150.00% 136.00%	Current 39 3281 9.7500% 5.4148% 4.57 49.5 40.9 49.5 54.9 61.2 163.19% 146.24% 133.73% 133.73% 182.20% 464.41% 367.18%	Passed Passed Passed Passed Passed Passed Passed Passed Passed Passed Passed Passed Passed Passed Passed Passed Passed	40 3289 9.7500% 5.3333% 4.58 49.4 40.7 49.4 54.8 61.2 163.16% 146.21% 133.71% 133.71% 133.71% 132.17% 458.68% 362.65%				
Test Description Collateral Quality Tests Moody's Diversity Test Maxmum Moody's Weighted Average Rating Factor Test Minimum Weighted Average Coupon Test Minimum Weighted Average Spread Test Weighted Average Life Test Minimum Weighted Average Moody's Recovery Rate Test Minimum Weighted Average S&P A-1 Recovery Rate Test Minimum Weighted Average S&P A-1 Recovery Rate Test Minimum Weighted Average S&P B-1 Recovery Rate Test Minimum Weighted Average S&P D-1 Recovery Rate Test Minimum Weighted Average S&P D-1 Recovery Rate Test Coverage Tests Class A/B Overcollateralization Ratio Test Class C-1 Overcollateralization Ratio Test Class D-1 Overcollateralization Ratio Test Interest Diversion test Event of Default Class A/B Interest Coverage Test	Threshold 33 3300 5.2500% 5.3333% 5.75 39.0 35.0 39.0 44.0 48.7 147.00% 132.00% 124.00% 125.00% 100.00% 150.00%	Current 39 3281 9.7500% 5.4148% 4.57 49.5 40.9 49.5 54.9 61.2 163.19% 146.24% 133.73% 133.73% 182.20% 464.41%	Passed Passed Passed Passed Passed Passed Passed Passed Passed Passed Passed Passed Passed Passed Passed Passed	40 3289 9.7500% 5.3333% 4.58 49.4 40.7 49.4 54.8 61.2 163.16% 146.21% 133.71% 133.71% 133.71% 132.17%				

Please see the Minimum Weighted Average Coupon Report for details on the Excess Weighted Average Floating Spread





OVERCOLLATERALIZATION TEST	RATIO	REQUIRED LEVEL	CALCULATION	RESULT
Class A/B OC Test	163.19%	147.00%	A / B	Passed
Class C-1 OC Test	146.24%	132.00%	A / C	Passed
Class D-1 OC Test	133.73%	124.00%	A / D	Passed

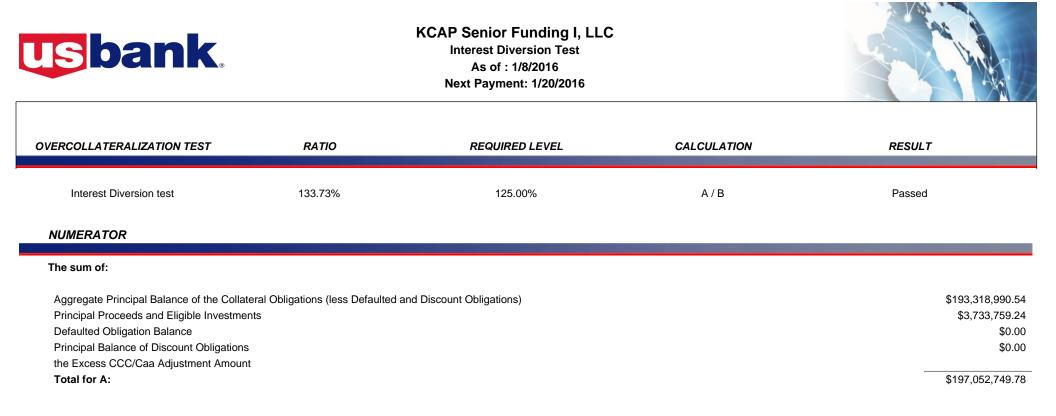
NUMERATOR

The sum of:

Aggregate Principal Balance of the Collateral Obligations (less Defaulted and Discount Obligations)	\$193,318,990.54
Principal Proceeds and Eligible Investments	\$3,733,759.24
Defaulted Obligation Balance	\$0.00
Principal Balance of Discount Obligation	\$0.00
the Excess CCC/Caa Adjustment Amount	\$0.00
Total for A:	\$197,052,749.78

DENOMINATOR

KCAP 2013-1A A	\$77,250,000.00	
KCAP 2013-1A A2	\$30,900,000.00	
KCAP 2013-1A B	\$9,000,000.00	
KCAP 2013-1A B2	\$3,600,000.00	
Total for B:		\$120,750,000.00
KCAP 2013-1A C	\$10,000,000.00	
KCAP 2013-1A C2	\$4,000,000.00	
Total for C:		\$134,750,000.00
KCAP 2013-1A D	\$9,000,000.00	
KCAP 2013-1A D2	\$3,600,000.00	
Total for D:		\$147,350,000.00



DENOMINATOR

KCAP 2013-1A A	\$77,250,000.00
KCAP 2013-1A A2	\$30,900,000.00
KCAP 2013-1A B	\$9,000,000.00
KCAP 2013-1A B2	\$3,600,000.00
KCAP 2013-1A C	\$10,000,000.00
KCAP 2013-1A C2	\$4,000,000.00
KCAP 2013-1A D	\$9,000,000.00
KCAP 2013-1A D2	\$3,600,000.00
Total for B:	\$147,350,000.00



KCAP Senior Funding I, LLC Interest Coverage Test As of : 1/8/2016 Next Payment: 1/20/2016



INTEREST COVERAGE TEST	RATIO	REQUIRED LEVEL	CALCULATION	RESULT
Class A/B IC Test	464.41%	150.00%	A / B	Passed
Class C-1 IC Test Class D-1 IC Test	367.18% 298.60%	136.00% 127.00%	A / C A / D	Passed Passed

NUMERATOR

The sum of:

\$2,895,426.62
\$0.00
\$0.00
-\$29,578.27
\$0.00
\$2,865,848.35

DENOMINATOR

KCAP 2013-1A A	\$358,735.70	
KCAP 2013-1A A2	\$143,494.28	
KCAP 2013-1A B	\$82,044.45	
KCAP 2013-1A B2	\$32,817.78	
Total for B:		\$617,092.21
KCAP 2013-1A C	\$116,716.06	
KCAP 2013-1A C2	\$46,686.42	
Total for C:		\$780,494.69
KCAP 2013-1A D	\$128,044.45	
KCAP 2013-1A D2	\$51,217.78	
Total for D:		\$959,756.92



KCAP Senior Funding I, LLC Concentration Limitations Report As of : 1/8/2016 Next Payment: 1/20/2016



Clause	Concentration Limitation	Current Amount Numerator	Current Amount Denominator	Current Percentage	Min	Max	Test Result
(i)	Senior Secured and Second Lien Loans, Cash and Eligible	194,052,749.78	197,052,749.78	98.5%	90.0%		Passed
	Investments						
(ii)	Second Lien Loans	0.00	197,052,749.78	0.0%		15.0%	Passed
(iii)	Bonds	6,000,000.00	197,052,749.78	3.0%		7.0%	Passed
(iv)	1st Largest Obligor	5,515,079.45	197,052,749.78	2.8%		5.0%	Passed
(iv)	2nd Largest Obligor	4,706,250.00	197,052,749.78	2.4%		5.0%	Passed
(iv)	3rd Largest Obligor	4,456,257.51	197,052,749.78	2.3%		4.0%	Passed
(iv)	4th Largest Obligor	3,990,000.00	197,052,749.78	2.0%		4.0%	Passed
(iv)	5th Largest Obligor	3,981,279.12	197,052,749.78	2.0%		3.5%	Passed
(iv)	6th Largest Obligor	3,980,000.00	197,052,749.78	2.0%		3.5%	Passed
(iv)	7th Largest Obligor	3,950,000.00	197,052,749.78	2.0%		3.5%	Passed
(iv)	8th Largest Obligor	3,940,026.46	197,052,749.78	2.0%		3.0%	Passed
(iv)	Top 10 Largest Obligors	42,388,892.54	197,052,749.78	21.5%		33.0%	Passed
(v)	Largest Obligor which Collateral Obligations have a	5,515,079.45	197,052,749.78	2.8%		3.0%	Passed
	Moody's Rating based on credit Estimates and/or private						
	ratings						
(vi)	Moody's Rating of Caa1 or below	16,953,578.10	197,052,749.78	8.6%		20.0%	Passed
(vii)	S&P Rating of CCC+ or below	9,136,297.63	197,052,749.78	4.6%		12.5%	Passed
(viii)	Fixed Rate Obligations	6,000,000.00	197,052,749.78	3.0%		10.0%	Passed
(ix)	Senior Unsecured and Subordinated Loans	3,000,000.00	197,052,749.78	1.5%		10.0%	Passed
(ix)	Subordinated Loans	0.00	197,052,749.78	0.0%		5.0%	Passed
(x)	Convertible into or exchangeable for an Equity Security	0.00	197,052,749.78	0.0%		10.0%	Passed
(xi)	DIP Collateral Obligations	0.00	197,052,749.78	0.0%		5.0%	Passed
(xii)	Delayed Drawdown Collateral Obligations	0.00	197,052,749.78	0.0%		10.0%	Passed
(xii)	Revolving Collateral Obligations	400,000.00	197,052,749.78	0.2%		3.0%	Passed
(xiii)	Participation Interests	0.00	197,052,749.78	0.0%		5.0%	Passed
(xiv)	Third Party Credit Exposure	0.00	197,052,749.78	0.0%		5.0%	Passed
(xv)	S&P ratings derived from Moody's	0.00	197,052,749.78	0.0%		10.0%	Passed
(xvi)	Moody's ratings derived from S&P	0.00	197,052,749.78	0.0%		10.0%	Passed
(xvii)	Domiciled outside the United States	0.00	197,052,749.78	0.0%		2.5%	Passed
(xviii)	Domiciled in all Tax Jurisdictions	0.00	197,052,749.78	0.0%		2.5%	Passed
(xix)	1st Largest S&P Industry	35,206,016.38	197,052,749.78	17.9%		20.0%	Passed
(xix) (xix)	2nd Largest S&P Industry	15,652,201.12	197,052,749.78	7.9%		20.0%	Passed
(xix) (xix)	3rd Largest S&P Industry	12,869,768.71	197,052,749.78	6.5%		17.5%	Passed
(XIX)	Sid Laigest Sar muusity	12,009,700.71	131,002,143.10	0.070		17.570	r asseu



KCAP Senior Funding I, LLC Concentration Limitations Report As of : 1/8/2016 Next Payment: 1/20/2016



Clause	Concentration Limitation	Current Amount Numerator	Current Amount Denominator	Current Percentage	Min	Max	Test Result
						1	
(xix)	4th Largest S&P Industry	10,924,525.00	197,052,749.78	5.5%		15.0%	Passed
(xx)	1st Largest Moody's Industry	35,206,016.38	197,052,749.78	17.9%		20.0%	Passed
(xx)	2nd Largest Moody's Industry	19,142,733.48	197,052,749.78	9.7%		20.0%	Passed
(xx)	3rd Largest Moody's Industry	12,869,768.71	197,052,749.78	6.5%		17.5%	Passed
(xx)	4th Largest Moody's Industry	11,848,629.69	197,052,749.78	6.0%		15.0%	Passed
(xxi)	Pay interest less frequently than quarterly	8,293,577.98	197,052,749.78	4.2%		10.0%	Passed
(xxii)	Cov-Lite Loans	56,597,839.89	197,052,749.78	28.7%		30.0%	Passed
(xxiii)	Long Dated Obligations	0.00	197,052,749.78	0.0%		0.0%	Passed



KCAP Senior Funding I, LLC Detail of Assets Report As of: 1/8/2016 Next Payment: 1/20/2016



Issuer	Description	Principal Balance	Interest Rate	Maturity Date	Moody's Industry Category	S&P Industry Category	Moody's Rating	S&P Rating
1A Smart Start LLC	Term Loan	3,000,000.00	5.75	02/21/2022	Consumer goods: Non-durable	Leisure Goods/ Activities/ Movies	*	*
4L Technologies Inc	Term Loan	2,765,000.00	5.50	05/08/2020	Consumer goods: Non-durable	Business equipment and services	B2	B+
ANVC Merger Corp	Term Loan	1,891,209.96	5.50	02/18/2021	Aerospace & Defense	Aerospace and defense	B3	В
Advanced Lighting Technologies, Inc.	10.500% - 06/2019	3,000,000.00	10.50	06/01/2019	Consumer goods: Durable	Home furnishings	*	*
Alere Inc.	Term Loan B	2,553,465.88	4.25	06/20/2022	Healthcare & Pharmaceuticals	Health care	B2	В
American Seafoods Group LLC	First Lien Term Loan	3,990,000.00	6.00	08/19/2021	Beverage, Food & Tobacco	Food products	B3	B-
Aristotle Corporation	Term Loan B (1st Lien)	3,980,000.00	5.50	06/30/2021	Consumer goods: Non-durable	Conglomerate	B3	B-
Asurion, LLC	First Lien Term Loan	896,047.64	5.00	08/04/2022	Banking, Finance, Insurance & Real Estate	Property & Casualty Insurance	B2	В
Asurion, LLC	New Term Loan B	917,631.51	5.00	05/24/2019	Banking, Finance, Insurance & Real Estate	Property & Casualty Insurance	B2	В
Avalign Technologies, Inc.	First Lien Term Loan	2,925,000.00	5.50	07/15/2021	Healthcare & Pharmaceuticals	Health care	B3	B-
BBB Industries US Holdings, Inc.	Term Loan	2,977,500.00	6.00	11/03/2021	Automotive	Automotive	B2	В
BarBri, Inc.	Term Loan B	2,731,875.00	4.50	07/17/2019	Services: Consumer	Business equipment and services	*	*
Bellisio Foods, Inc.	Term Loan B	1,936,011.20	5.25	08/01/2019	Beverage, Food & Tobacco	Food products	B3	В
Bestop, Inc.	Revolver	400,000.00	0.50	07/30/2020	Automotive	Automotive	B3	B-
Bestop, Inc.	Term Loan	1,580,000.00	6.25	07/30/2021	Automotive	Automotive	B3	B-
CCO Safari III LLC	Term Loan I	1,000,000.00	3.50	01/24/2023	Media: Broadcasting & Subscription	Cable and Satellite Television	Ba3	BB
CCS Intermediate Holdings, LLC	Term Loan (1st Lien)	2,962,500.00	5.00	07/23/2021	Healthcare & Pharmaceuticals	Health care	Caa1	B-
CHS/Community Health Systems, Inc.	Term Loan H	1,994,987.47	4.00	01/27/2021	Healthcare & Pharmaceuticals	Health care	B1	B+
CRGT INC.	Term Loan	3,912,341.78	7.50	12/18/2020	High Tech Industries	Electronics/ Electric	B3	B-
CT Technologies Intermediate Hldgs, Inc	New Term Loan	2,970,075.00	5.25	12/01/2021	Healthcare & Pharmaceuticals	Health care	B2	В
Carestream Health, Inc., Onex Carestream Finance LP	Term Loan	1,856,203.16	5.00	06/07/2019	Healthcare & Pharmaceuticals	Health care	B2	В
Cengage Learning Acquisitions, Inc.	Term Loan	2,979,949.74	7.00	03/31/2020	Media: Advertising, Printing & Publishing	Publishing	B2	В
Checkout Holding Corp	Term Loan	985,000.00	4.50	04/09/2021	Media: Advertising, Printing & Publishing	Publishing	B3	B-



KCAP Senior Funding I, LLC Detail of Assets Report As of: 1/8/2016 Next Payment: 1/20/2016



Consolidated Communications, Inc. Term Loan B 2,962,216.60 4,25 12/23/2020 Telecommunications Telecommunications B1 Crowne Group, LLC Term Loan 3,950,000.00 6.00 09/30/2020 Automotive Automotive B3 ELD Touch Solutions, Inc. First Lien Term 1,552,325.66 8.00 06/01/2018 Healthcare & Pharmaceuticals Health care B3 FLC Health Systems, Inc. (Beacon Health Vista) Term Loan 3,877,839.28 5.00 12/23/2021 Healthcare & Pharmaceuticals Health care B2 Fender Musical Instruments Corporation Term Loan 3,877,839.28 5.00 12/23/2021 Healthcare & Pharmaceuticals Health care B2 GI Advo Opco, LLC Term Loan 1,427,483.58 5.75 04/03/2019 Consumer goods: Durable Movies B3 GI Advo Opco, LLC Term Loan 2,750,000.00 5.50 11/23/2021 Healthcare & Pharmaceuticals Health care B3 GI Advo Opco, LLC Term Loan 2,450,000.00 6.00 10/28/2021 Services: Business equipment and servic	
Crowne Group, LLCTerm Loan3,950,000.006.0009/30/2020AutomotiveAutomotiveAutomotiveB3DJO Finance LLCTerm Loan1,486,240.604.2506/08/2020Healthcare & PharmaceuticalsHealth careB3ELO Touch Solutions, Inc.First Lien Term1,552,325.668.0006/01/2018High Tech IndustriesElectronics/ ElectricCaa1FHC Health Systems, Inc. (Beacon Health Vista)Term Loan3,877,839.285.0012/23/201Healthcare & PharmaceuticalsHealth careB2Fender Musical Instruments CorporationTerm Loan1,427,483.585.7504/03/2019Consumer goods: DurableLeisure Goods/ Activities/ MoviesB2GI Advo Opco, LLCTerm Loan2,750,000.005.5011/23/2021Healthcare & PharmaceuticalsHealth careB3Getty Images, Inc.New Term Loan1,880,000.006.0010/29/201Services: BusinessBusiness equipment and servicesB2Gold Standard Baking, Inc.Term Loan (1st Lien)2,487,500.006.5001/20/2021Services: BusinessBusiness equipment and servicesB2Grande CommunicationsTerm Loan (1st Lien)2,487,500.005.2504/23/2021Beverage, Food & TobaccoFood products*Grande CommunicationsTerm Loan3,900,992.265.0002/23/2021Healthcare & PharmaceuticalsHealth careB2Grande CommunicationsTerm Loan3,900,992.265.0002/23/2021ElecommunicationsTelecommunication	
DJO Finance LLCTerm Loan1,496,240.604.2506/08/2020Healthcare & PharmaceuticalsHealth careB3ELO Touch Solutions, Inc.First Lien Term Loan1,552,325.668.0006/01/2018High Tech IndustriesElectronics/ ElectricCaa1FHC Health Systems, Inc. (Beacon Health Vista)Term Loan3,877,839.285.0012/23/2021Healthcare & PharmaceuticalsHealth careB2Fender Musical Instruments CorporationTerm Loan1,427,483.585.7504/03/2019Consumer goods: DurableLeisure Goods/ Activities/ MoviesB2GI Advo Opco, LLCTerm Loan2,750,000.005.5011/23/2021Healthcare & PharmaceuticalsHealth careB3Getty Images, Inc.New Term Loan2,162,866.724.7510/18/2019Media: Advertising, Printing & PublishingPublishingCaa1Global Knowledge Training LLCTerm Loan (1st Lien)2,475,000.005.5201/20/2021Services: BusinessBusiness equipment and servicesB2Gold Standard Baking, Inc.Term Loan (1st Lien)2,487,500.005.2504/23/2021Beverage, Food & TobaccoFood products*Grifols Worldwide Operations USA IncTerm Loan1,421,105.255.0005/29/2020TelecommunicationsB2Grifols Worldwide Operations, Inc.Term Loan1,421,105.255.0002/23/2018Retail RetailRetailers (Except Food and Drugs)B2Girlols Worldwide Operations, Inc.Term Loan1,421,105.255.00 </td <td>B+</td>	B+
ELO Touch Solutions, Inc.First Lien Term Loan1,552,325.668.0006/01/2018High Tech IndustriesElectronics/ ElectricCaa1FHC Health Systems, Inc. (Beacon Health Vista) Fender Musical Instruments CorporationTerm Loan3,877,839.285.0012/23/2021Healthcare & PharmaceuticalsHealth careB2Fender Musical Instruments CorporationTerm Loan1,427,483.585.7504/03/2019Consumer goods: DurableLeisure Goods/ Activities/ MoviesB2GI Advo Opco, LLCTerm Loan2,750,000.005.5011/23/2021Healthcare & PharmaceuticalsHealth careB3GI KBS Merger Sub LLCTerm Loan1,980,000.006.0010/29/2021Services: BusinessBusiness equipment and servicesB3Global Knowledge Training LLCTerm Loan2,162,866.724.7510/18/2019Media: Advertising, Printing & PublishingPublishingCaa1Global Knowledge Training LLCTerm Loan2,475,000.006.5001/20/2021Services: BusinessBusiness equipment and servicesB2Gold Standard Baking, Inc.Term Loan2,487,500.005.2504/23/2021Beverage, Food & TobaccoFood products*Grande CommunicationsTerm Loan997,461.933.2302/26/2021TelecommunicationsTelecommunicationsB2Grifols Worldwide Operations, USA IncTerm Loan947,461.933.2302/26/2020TelecommunicationsHealth careBa2Gymboree Corporation, TheNew Term Loan1,421	В
LoanLoanJern Loan3,877,839.285.0012/23/2021Healthcare & PharmaceuticalsHealth careB2Fender Musical Instruments CorporationTerm Loan1,427,483.585.7504/03/2019Consumer goods: DurableLeisure Goods/ Activities/ MoviesB2GI Advo Opco, LLCTerm Loan2,750,000.005.5011/23/2021Healthcare & PharmaceuticalsHealth careB3GI KBS Merger Sub LLCTerm Loan1,980,000.006.0010/29/2021Services: BusinessBusiness equipment and servicesB3Getty Images, Inc.New Term Loan2,162,866.724.7510/18/2019Media: Advertising, Printing & PublishingPublishingCaa1Global Knowledge Training LLCTerm Loan2,475,000.006.5001/20/2021Services: BusinessBusiness equipment and servicesB2Gold Standard Baking, Inc.Term Loan (1st Lien)2,487,500.005.2504/23/2021Beverage, Food & TobaccoFood products*Grande CommunicationsTerm Loan3,900,092.264.5005/29/2020TelecommunicationsTelecommunicationsB2Grifols Worldwide Operations USA IncTerm Loan1,421,105.255.0002/23/2018RetailRetailers (Except Food and Drugs)B2Hargray Communications Group, Inc.Term Loan2,895,293.815.2506/26/2019Media: Advertising, Printing &PublishingCaa1 Drugs)Harland Clarke Holdings Corp.Term Loan B-41,425,000.006.0008/02/2019<	B-
Fender Musical Instruments CorporationTerm Loan1,427,483.585.7504/03/2019Consumer goods: DurableLeisure Goods/ Activities/ MoviesB2GI Advo Opco, LLCTerm Loan2,750,000.005.5011/23/2021Healthcare & PharmaceuticalsHealth careB3GI KBS Merger Sub LLCTerm Loan1,980,000.006.0010/29/2021Services: BusinessBusiness equipment and servicesB3Getty Images, Inc.New Term Loan2,162,866.724.7510/18/2019Media: Advertising, Printing & PublishingPublishingCaa1Global Knowledge Training LLCTerm Loan2,475,000.006.5001/20/2021Services: BusinessBusiness equipment and servicesB2Gold Standard Baking, Inc.Term Loan (1st Lien)2,487,500.005.2504/23/2021Beverage, Food & TobaccoFood products*Grifols Worldwide Operations USA IncTerm Loan3,900,092.264.5005/29/2020TelecommunicationsTelecommunicationsB2Gymboree Corporation, TheNew Term Loan1,421,105.255.0002/23/2018RetailRetailers (Except Food and Drugs)Caa1Hargray Communications Group, Inc.Term Loan B-41,425,000.006.0008/02/2019Media: Advertising, Printing & PublishingCable and Satellite TelevisionB2Harland Clarke Holdings Corp.Term Loan B-41,425,000.006.0008/02/2019Media: Advertising, Printing & PublishingPublishing	CCC+
Address Marker LinkMoviesGI Advo Opco, LLCTerm Loan2,750,000.005.5011/23/2021Healthcare & PharmaceuticalsHealth careB3GI KBS Merger Sub LLCTerm Loan1,980,000.006.0010/29/2021Services: BusinessBusiness equipment and servicesGetty Images, Inc.New Term Loan2,162,866.724.7510/18/2019Media: Advertising, Printing & PublishingPublishingCaa1Global Knowledge Training LLCTerm Loan2,475,000.006.5001/20/2021Services: BusinessBusiness equipment and servicesB2Gold Standard Baking, Inc.Term Loan (1st Lien)2,487,500.005.2504/23/2021Beverage, Food & TobaccoFood products*Grande CommunicationsTerm Loan3,900,092.264.5005/29/2020TelecommunicationsTelecommunicationsB2Grifols Worldwide Operations USA IncTerm Loan1,421,105.255.0002/23/2018RetailRetailRetailers (Except Food and Drugs)Caa1Hargray Communications Group, Inc.Term Loan2,895,293.815.2506/26/2019Media: Broadcasting & SubscriptionCable and SatelliteB2Harland Clarke Holdings Corp.Term Loan B-41,425,000.006.0008/02/2019Media: Advertising, Printing & PublishingB2	В
GI KBS Merger Sub LLCTerm Loan1,980,000.006.0010/29/2021Services: BusinessBusiness equipment and servicesB3Getty Images, Inc.New Term Loan2,162,866.724.7510/18/2019Media: Advertising, Printing & PublishingPublishingCaa1Global Knowledge Training LLCTerm Loan2,475,000.006.5001/20/2021Services: BusinessBusiness equipment and servicesB2Gold Standard Baking, Inc.Term Loan (1st Lien)2,487,500.005.2504/23/2021Beverage, Food & TobaccoFood products*Grande CommunicationsTerm Loan3,900,092.264.5005/29/2020TelecommunicationsTelecommunicationsB2Gymboree Corporation, TheNew Term Loan1,421,105.255.0002/23/2018RetailRetailRetailers (Except Food and Caa1 Drugs)B2Hargray Communications Group, Inc.Term Loan B-41,425,000.006.0008/02/2019Media: Advertising, Printing & PublishingCable and Satellite TelevisionB2Harland Clarke Holdings Corp.Term Loan B-41,425,000.006.0008/02/2019Media: Advertising, Printing & PublishingPublishingB2	В
servicesGetty Images, Inc.New Term Loan2,162,866.724.7510/18/2019Media: Advertising, Printing & PublishingPublishingCaa1Global Knowledge Training LLCTerm Loan2,475,000.006.5001/20/2021Services: BusinessBusiness equipment and servicesB2Gold Standard Baking, Inc.Term Loan (1st Lien)2,487,500.005.2504/23/2021Beverage, Food & TobaccoFod products*Grande CommunicationsTerm Loan3,900,092.264.5005/29/2020TelecommunicationsTelecommunicationsB2Grifols Worldwide Operations USA IncTerm Loan997,461.933.2302/26/2021Healthcare & PharmaceuticalsHealth careBa2Gymboree Corporation, TheNew Term Loan1,421,105.255.0002/23/2018RetailRetailers (Except Food and Drugs)Caa1 printingHargray Communications Group, Inc.Term Loan B-41,425,000.006.0008/02/2019Media: Advertising, Printing & PublishingPublishingB2Harland Clarke Holdings Corp.Term Loan B-41,425,000.006.0008/02/2019Media: Advertising, Printing & PublishingPublishingB2	B-
PublishingGlobal Knowledge Training LLCTerm Loan2,475,000.006.5001/20/2021Services: BusinessBusiness equipment and servicesB2Gold Standard Baking, Inc.Term Loan (1st Lien)2,487,500.005.2504/23/2021Beverage, Food & TobaccoFood products*Grande CommunicationsTerm Loan3,900,092.264.5005/29/2020TelecommunicationsTelecommunicationsB2Grifols Worldwide Operations USA IncTerm Loan997,461.933.2302/26/2021Healthcare & PharmaceuticalsHealth careBa2Gymboree Corporation, TheNew Term Loan1,421,105.255.0002/23/2018RetailRetailers (Except Food and Drugs)Caa1Hargray Communications Group, Inc.Term Loan2,895,293.815.2506/26/2019Media: Broadcasting & SubscriptionCable and SatelliteB2Harland Clarke Holdings Corp.Term Loan B-41,425,000.006.0008/02/2019Media: Advertising, Printing & PublishingPublishingB2	B-
Gold Standard Baking, Inc.Term Loan (1st Lien)2,487,500.005.2504/23/2021Beverage, Food & TobaccoFood products*Grande CommunicationsTerm Loan3,900,092.264.5005/29/2020TelecommunicationsTelecommunicationsB2Grifols Worldwide Operations USA IncTerm Loan997,461.933.2302/26/2021Healthcare & PharmaceuticalsHealth careBa2Gymboree Corporation, TheNew Term Loan1,421,105.255.0002/23/2018RetailRetailers (Except Food and Drugs)Caa1 Drugs)Hargray Communications Group, Inc.Term Loan2,895,293.815.2506/26/2019Media: Broadcasting & SubscriptionCable and SatelliteB2 TelevisionHarland Clarke Holdings Corp.Term Loan B-41,425,000.006.0008/02/2019Media: Advertising, Printing & PublishingPublishingB2	CCC+
Grande CommunicationsTerm Loan3,900,092.264.5005/29/2020TelecommunicationsTelecommunicationsB2Grifols Worldwide Operations USA IncTerm Loan997,461.933.2302/26/2021Healthcare & PharmaceuticalsHealth careBa2Gymboree Corporation, TheNew Term Loan1,421,105.255.0002/23/2018RetailRetailers (Except Food and Caa1 Drugs)Drugs)Hargray Communications Group, Inc.Term Loan2,895,293.815.2506/26/2019Media: Broadcasting & Subscription PublishingCable and Satellite TelevisionB2 Ba2Harland Clarke Holdings Corp.Term Loan B-41,425,000.006.0008/02/2019Media: Advertising, Printing & PublishingPublishingB2	B+
Grifols Worldwide Operations USA IncTerm Loan997,461.933.2302/26/2021Healthcare & PharmaceuticalsHealth careBa2Gymboree Corporation, TheNew Term Loan1,421,105.255.0002/23/2018RetailRetailers (Except Food and Drugs)Caa1Hargray Communications Group, Inc.Term Loan2,895,293.815.2506/26/2019Media: Broadcasting & SubscriptionCable and Satellite EvisionB2Harland Clarke Holdings Corp.Term Loan B-41,425,000.006.0008/02/2019Media: Advertising, Printing & PublishingPublishingB2	*
Gymboree Corporation, TheNew Term Loan1,421,105.255.0002/23/2018RetailRetailers (Except Food and Drugs)Caa1 Drugs)Hargray Communications Group, Inc.Term Loan2,895,293.815.2506/26/2019Media: Broadcasting & Subscription TelevisionCable and Satellite TelevisionB2 TelevisionHarland Clarke Holdings Corp.Term Loan B-41,425,000.006.0008/02/2019Media: Advertising, Printing & PublishingPublishingB2	B+
Hargray Communications Group, Inc. Term Loan 2,895,293.81 5.25 06/26/2019 Media: Broadcasting & Subscription Cable and Satellite Television B2 Harland Clarke Holdings Corp. Term Loan B-4 1,425,000.00 6.00 08/02/2019 Media: Advertising, Printing & Publishing Publishing B2	BB
Harland Clarke Holdings Corp. Term Loan B-4 1,425,000.00 6.00 08/02/2019 Media: Advertising, Printing & Publishing Publishing B2 Publishing Publishing Publishing Publishing Publishing Publishing Publishing	CCC+
Publishing	B+
	B+
Harland Clarke Holdings Corp. Term Loan B3 3,281,250.00 7.00 05/22/2018 Media: Advertising, Printing & Publishing Publishing B2	B+
Hoffmaster Group, Inc. Term Loan 3,940,000.00 5.25 05/08/2020 Forest Products & Paper Forest products B3	В
Hunter Defense Technologies, Inc. Term Loan 2,812,500.00 6.50 08/05/2019 Aerospace & Defense Aerospace and defense *	*
Integra Telecom Holdings, Inc Term Loan 2,962,385.79 5.25 08/14/2020 Telecommunications Telecommunications B3	B+
Joerns Healthcare, LLC Term Loan 3,940,026.46 6.00 05/11/2020 Healthcare & Pharmaceuticals Health care *	*
Key Safety Systems, Inc.Term Loan1,481,250.004.7508/27/2021AutomotiveAutomotiveB1	B+
Kinetic Concepts, Inc. Term Loan E-1 2,962,216.60 4.50 05/04/2018 Healthcare & Pharmaceuticals Health care B3	В
Landslide Holdings, Inc. Term Loan 3,421,556.25 5.00 02/25/2020 High Tech Industries Electronics/ Electric B2	В
MB Aerospace ACP Holdings II Corp. Term Loan 1,000,000.00 6.50 12/15/2022 Aerospace & Defense Aerospace and defense B3	CCC-
Media General, Inc. Term Loan B 2,717,813.06 4.00 07/31/2020 Media: Broadcasting & Subscription Broadcast radio and B1 television	B+



KCAP Senior Funding I, LLC Detail of Assets Report As of: 1/8/2016 Next Payment: 1/20/2016



Issuer	Description	Principal Balance	Interest Rate	Maturity Date	Moody's Industry Category	S&P Industry Category	Moody's Rating	S&P Rating
Medical Specialties Distributors, LLC	Term Loan	3,920,000.00	6.50	12/02/2019	Healthcare & Pharmaceuticals	Health care	B3	В
Nellson Nutraceutical, LLC	Term Loan A1	2,748,881.29	6.00	12/23/2021	Beverage, Food & Tobacco	Food products	B2	В
Nellson Nutraceutical, LLC	Term Loan A2	1,707,376.22	6.00	12/23/2021	Beverage, Food & Tobacco	Food products	B2	В
Nielsen & Bainbridge, LLC	Term Loan	3,776,343.60	6.00	08/14/2020	Consumer goods: Durable	Home furnishings	B2	В
Novitex Acquisition, LLC	Term Loan B-2	972,650.00	7.50	07/07/2020	Services: Business	Business equipment and services	B3	В
Otter Products, LLC	Term Loan B	2,754,168.02	5.75	06/03/2020	Consumer goods: Durable	Leisure Goods/ Activities/ Movies	B1	B+
PGX Holdings, Inc.	Term Loan	3,803,571.43	5.75	09/29/2020	Services: Consumer	Electronics/ Electric	B2	В
PSC Industrial Outsourcing, LP	Term Loan (1st Lien)	3,004,650.00	5.75	12/04/2020	Environmental Industries	Ecological services and equipment	B2	В
PlayPower, Inc.	Term Loan (1st Lien)	1,990,000.00	5.75	06/23/2021	Construction & Building	Building and development	B3	В
PrimeLine Utility Services LLC	Term Loan	3,500,000.00	6.50	11/11/2022	Energy: Electricity	Utilities	B3	В
Ravn Air Group, Inc.	Term Loan (1st Lien)	2,484,375.00	5.50	08/02/2021	Transportation: Consumer	Surface transport	*	*
Rovi Solutions Corporation	Term Loan B	2,962,406.00	3.75	07/02/2021	High Tech Industries	Electronics/ Electric	Ba3	B+
Sandy Creek Energy Associates, L.P.	Term Loan	2,708,991.85	5.00	11/09/2020	Utilities: Electric	Utilities	B1	В
Stafford Logistics, Inc.	Term Loan	2,854,780.47	7.50	08/23/2021	Environmental Industries	Ecological services and equipment	Caa1	B-
Sun Products Corporation, The	Term Loan B	3,882,654.03	5.50	03/23/2020	Consumer goods: Non-durable	Conglomerate	B3	B-
TPF II Power LLC and TPF II Covert Midco LLC	Term Loan B	2,950,952.96	5.50	10/01/2021	Utilities: Electric	Utilities	B2	BB-
TWCC Holding Corp.	Term Loan	822,469.73	5.75	02/11/2020	Media: Broadcasting & Subscription	Broadcast radio and television	B2	В
U.S. Shipping Corp	Term Loan B-2	1,411,022.73	5.25	06/28/2021	Transportation: Cargo	Surface transport	B2	В
US Joiner Holding Company	First Lien Term Loan	3,930,000.00	7.00	04/16/2020	Transportation: Cargo	Surface transport	*	*
Vantiv, LLC	Term Loan B	1,688,506.99	3.75	06/13/2021	Banking, Finance, Insurance & Real Estate	Financial intermediaries	Ba3	BB+
Verdesian Life Sciences, LLC	Term Loan	3,981,279.12	6.00	07/01/2020	Environmental Industries	Farming/agriculture	B3	B+
Vestcom International, Inc.	Term Loan	2,982,109.46	5.25	09/30/2021	Retail	Food/ Drug Retailers	B2	В
Weiman Products, LLC	Term Loan	5,515,079.45	6.25	11/22/2018	Consumer goods: Non-durable	Cosmetics/ Toiletries	*	*
WireCo WorldGroup Inc.	9.000% - 05/2017	3,000,000.00	9.00	05/15/2017	Capital Equipment	Industrial equipment	Caa1	В
Zep Inc	Term Loan	3,482,500.00	5.75	06/27/2022	Chemicals, Plastics & Rubber	Chemicals/ Plastics	B3	В

193,318,990.54



KCAP Senior Funding I, LLC Collateral Attributes Report As of: 1/8/2016 Next Payment: 1/20/2016



Issuer	Description	Asset Identifier	Principal Balance	Current Spread	Country	Security Level
1A Smart Start LLC	Term Loan	LX147144	3,000,000.00	4.75	United States	Senior Secured
4L Technologies Inc	Term Loan	LX136594	2,765,000.00	4.50	United States	Senior Secured
ANVC Merger Corp	Term Loan	LX135312	1,891,209.96	4.50	United States	Senior Secured
Advanced Lighting Technologies, Inc.	10.500% - 06/2019	00753CAE2	3,000,000.00	0.00	United States	Senior Secured
Alere Inc.	Term Loan B	LX144969	2,553,465.88	3.25	United States	Senior Secured
American Seafoods Group LLC	First Lien Term Loan	LX147163	3,990,000.00	5.00	United States	Senior Secured
Aristotle Corporation	Term Loan B (1st Lien)	LX145024	3,980,000.00	4.50	United States	Senior Secured
Asurion, LLC	First Lien Term Loan	LX146918	896,047.64	4.00	United States	Senior Secured
Asurion, LLC	New Term Loan B	LX128480	917,631.51	3.75	United States	Senior Secured
Avalign Technologies, Inc.	First Lien Term Loan	LX146852	2,925,000.00	4.50	United States	Senior Secured
3BB Industries US Holdings, Inc.	Term Loan	LX141345	2,977,500.00	5.00	United States	Senior Secured
BarBri, Inc.	Term Loan B	LX119943	2,731,875.00	3.50	United States	Senior Secured
Bellisio Foods, Inc.	Term Loan B	LX121939	1,936,011.20	4.25	United States	Senior Secured
Bestop, Inc.	Revolver	LX147092	400,000.00	5.25	United States	Senior Secured
Bestop, Inc.	Term Loan	LX147091	1,580,000.00	5.25	United States	Senior Secured
CCO Safari III LLC	Term Loan I	LX146938	1,000,000.00	2.75	United States	Senior Secured
CCS Intermediate Holdings, LLC	Term Loan (1st Lien)	LX138933	2,962,500.00	4.00	United States	Senior Secured
CHS/Community Health Systems, Inc.	Term Loan H	LX144540	1,994,987.47	3.00	United States	Senior Secured
CRGT INC.	Term Loan	LX142465	3,912,341.78	6.50	United States	Senior Secured
CT Technologies Intermediate Hldgs, Inc	New Term Loan	LX144698	2,970,075.00	4.25	United States	Senior Secured
Carestream Health, Inc., Onex Carestream Finance LP	Term Loan	LX130123	1,856,203.16	4.00	United States	Senior Secured
Cengage Learning Acquisitions, Inc.	Term Loan	LX135679	2,979,949.74	6.00	United States	Senior Secured
Checkout Holding Corp	Term Loan	LX136210	985,000.00	3.50	United States	Senior Secured
Consolidated Communications, Inc.	Term Loan B	LX134173	2,962,216.60	3.25	United States	Senior Secured
Crowne Group, LLC	Term Loan	LX141034	3,950,000.00	5.00	United States	Senior Secured
DJO Finance LLC	Term Loan	LX144227	1,496,240.60	3.25	United States	Senior Secured
ELO Touch Solutions, Inc.	First Lien Term Loan	LX124303	1,552,325.66	6.50	United States	Senior Secured
FHC Health Systems, Inc. (Beacon Health Vista)	Term Loan	LX141173	3,877,839.28	4.00	United States	Senior Secured
Fender Musical Instruments Corporation	Term Loan	LX128944	1,427,483.58	4.50	United States	Senior Secured
GI Advo Opco, LLC	Term Loan	LX149691	2,750,000.00	4.50	United States	Senior Secured
GI KBS Merger Sub LLC	Term Loan	LX141555	1,980,000.00	5.00	United States	Senior Secured
Setty Images, Inc.	New Term Loan	LX126129	2,162,866.72	3.50	United States	Senior Secured
Global Knowledge Training LLC	Term Loan	LX142821	2,475,000.00	5.50	United States	Senior Secured
Gold Standard Baking, Inc.	Term Loan (1st Lien)	LX144264	2,487,500.00	4.25	United States	Senior Secured
Grande Communications	Term Loan	LX129744	3,900,092.26	3.50	United States	Senior Secured
Grifols Worldwide Operations USA Inc	Term Loan	LX135831	997,461.93	3.00	United States	Senior Secured
Gymboree Corporation, The	New Term Loan	LX117989	1,421,105.25	3.50	United States	Senior Secured
Hargray Communications Group, Inc.	Term Loan	LX130566	2,895,293.81	4.25	United States	Senior Secured



KCAP Senior Funding I, LLC Collateral Attributes Report As of: 1/8/2016 Next Payment: 1/20/2016



Issuer	Description	Asset Identifier	Principal Balance	Current Spread	Country	Security Level
Harland Clarke Holdings Corp.	Term Loan B-4	LX135265	1,425,000.00	5.00	United States	Senior Secured
Harland Clarke Holdings Corp.	Term Loan B3	LX129189	3,281,250.00	5.50	United States	Senior Secured
Hoffmaster Group, Inc.	Term Loan	LX136877	3,940,000.00	4.25	United States	Senior Secured
Hunter Defense Technologies, Inc.	Term Loan	LX139554	2,812,500.00	5.50	United States	Senior Secured
Integra Telecom Holdings, Inc	Term Loan	LX144453	2,962,385.79	4.25	United States	Senior Secured
Joerns Healthcare, LLC	Term Loan	LX136837	3,940,026.46	5.00	United States	Senior Secured
Key Safety Systems, Inc.	Term Loan	LX138594	1,481,250.00	3.75	United States	Senior Secured
Kinetic Concepts, Inc.	Term Loan E-1	LX134982	2,962,216.60	3.50	United States	Senior Secured
andslide Holdings, Inc.	Term Loan	LX135570	3,421,556.25	4.00	United States	Senior Secured
MB Aerospace ACP Holdings II Corp.	Term Loan	LX149483	1,000,000.00	5.50	United States	Senior Secured
Media General, Inc.	Term Loan B	LX131321	2,717,813.06	3.00	United States	Senior Secured
Medical Specialties Distributors, LLC	Term Loan	LX133660	3,920,000.00	5.50	United States	Senior Secured
Vellson Nutraceutical, LLC	Term Loan A1	LX142822	2,748,881.29	5.00	United States	Senior Secured
Vellson Nutraceutical, LLC	Term Loan A2	LX143367	1,707,376.22	5.00	United States	Senior Secured
Vielsen & Bainbridge, LLC	Term Loan	LX139732	3,776,343.60	5.00	United States	Senior Secured
Novitex Acquisition, LLC	Term Loan B-2	LX138118	972,650.00	6.25	United States	Senior Secured
Dtter Products, LLC	Term Loan B	LX137381	2,754,168.02	4.75	United States	Senior Secured
PGX Holdings, Inc.	Term Loan	LX141113	3,803,571.43	4.75	United States	Senior Secured
PSC Industrial Outsourcing, LP	Term Loan (1st Lien)	LX142214	3,004,650.00	4.75	United States	Senior Secured
PlayPower, Inc.	Term Loan (1st Lien)	LX144889	1,990,000.00	4.75	United States	Senior Secured
PrimeLine Utility Services LLC	Term Loan	LX148790	3,500,000.00	5.50	United States	Senior Secured
Ravn Air Group, Inc.	Term Loan (1st Lien)	LX145420	2,484,375.00	4.50	United States	Senior Secured
Rovi Solutions Corporation	Term Loan B	LX137932	2,962,406.00	3.00	United States	Senior Secured
Sandy Creek Energy Associates, L.P.	Term Loan	LX133411	2,708,991.85	4.00	United States	Senior Secured
Stafford Logistics, Inc.	Term Loan	LX147114	2,854,780.47	6.50	United States	Senior Secured
Sun Products Corporation, The	Term Loan B	LX128714	3,882,654.03	4.25	United States	Senior Secured
IPF II Power LLC and TPF II Covert Midco LLC	Term Loan B	LX140953	2,950,952.96	4.50	United States	Senior Secured
TWCC Holding Corp.	Term Loan	LX144759	822,469.73	5.00	United States	Senior Secured
J.S. Shipping Corp	Term Loan B-2	LX144742	1,411,022.73	4.25	United States	Senior Secured
JS Joiner Holding Company	First Lien Term Loan	LX136944	3,930,000.00	6.00	United States	Senior Secured
/antiv, LLC	Term Loan B	LX137573	1,688,506.99	3.00	United States	Senior Secured
/erdesian Life Sciences, LLC	Term Loan	LX137904	3,981,279.12	5.00	United States	Senior Secured
/estcom International, Inc.	Term Loan	LX127157	2,982,109.46	4.25	United States	Senior Secured
Weiman Products, LLC	Term Loan		5,515,079.45	5.25	United States	Senior Secured
WireCo WorldGroup Inc.	9.000% - 05/2017	97654NAC8	3,000,000.00	0.00	United States	Senior Unsecured
Zep Inc	Term Loan	LX144963	3,482,500.00	4.75	United States	Senior Secured

193,318,990.54



KCAP Senior Funding I, LLC Collateral Purchased Report From 12/3/2015 to 1/8/2016 Next Payment: 1/20/2016



Issuer	Description	Par Amount	Purchase Price	Cost	Accrued Interest	Purchase Date
GI Advo Opco, LLC	Term Loan	2,750,000.00	99.00	2,722,625.95	0.00	12/11/2015
Grifols Worldwide Operations USA Inc	Term Loan	1,000,000.00	99.75	997,500.00	0.00	12/07/2015
MB Aerospace ACP Holdings II Corp.	Term Loan	1,000,000.00	99.00	990,000.00	0.00	12/18/2015
		4,750,000.00		4,710,125.95	0.00	



KCAP Senior Funding I, LLC Collateral Sold Report From 12/3/2015 to 1/8/2016 Next Payment: 1/20/2016



Issuer	Description	Par Amount	Sale Price	Total Sale Amount	Accrued Interest	Sale Date	Reason For Sale
Reynolds Group Holdings Inc.	Term Loan	2,916,649.06	99.75	2,909,357.44	0.00	12/10/2015	Discretionary
		2,916,649.06		2,909,357.44	0.00		





Account	Principal Cash	Cash Balances
Custodial Account	0.00	0.00
Expense Reserve Account	0.00	0.00
Interest Collection Account	0.00	2,895,426.62
Payment Account	0.00	0.00
Principal Collection Account	3,733,759.24	0.00
Ramp-Up Account	0.00	0.00
Revolver Funding Account	360,000.00	0.00
Supplemental Reserve Account	209,084.29	0.00
Total	4,302,843.53	2,895,426.62

Total Balance:

7,198,270.15

















Issuer	Description	Principal Balance	Moody's Rating	Market Price	Pricing Type
Advanced Lighting Technologies, Inc.	10.500% - 06/2019	3,000,000.00	*	0.00	
Stafford Logistics, Inc.	Term Loan	2,854,780.47	Caa1	98.00	
WireCo WorldGroup Inc.	9.000% - 05/2017	3,000,000.00	Caa2	0.00	
		8,854,780.47			

Footnote:

*Market values are determined by the Definition of Market Value in Section 1.1 of the Indenture.

Total	8,854,780.47
Percent of Deal Value	4.50%
Maximum Percentage Allowed	20.00%
Test Result	Passed





Issuer	Description	Principal Balance	S&P Rating	Market Price	Pricing Type
Advanced Lighting Technologies, Inc.	10.500% - 06/2019	3,000,000.00	*	0.00	
ELO Touch Solutions, Inc.	First Lien Term Loan	1,552,325.66	CCC+	92.50	
Getty Images, Inc.	New Term Loan	2,162,866.72	CCC+	61.83	
Gymboree Corporation, The	New Term Loan	1,421,105.25	CCC+	51.86	
MB Aerospace ACP Holdings II Corp.	Term Loan	1,000,000.00	CCC-		
		9,136,297.63			

Footnote:

*Market values are determined by the Definition of Market Value in Section 1.1 of the Indenture.

Total	9,136,297.63	
Percent of Deal Value	4.60%	
Maximum Percentage Allowed	12.50%	
Test Result	Passed	









	Principal	
Issuer	Balance	% of C.P.A.
Weiman Products, LLC	5,515,079.45	2.80
Harland Clarke Holdings Corp.	4,706,250.00	2.39
Knel Acquisition LLC	4,456,257.51	2.26
American Seafoods Group LLC	3,990,000.00	2.02
Verdesian Life Sciences, LLC	3,981,279.12	2.02
Aristotle Corporation	3,980,000.00	2.02
Crowne Group, LLC	3,950,000.00	2.00
Joerns Healthcare, LLC	3,940,026.46	2.00
Hoffmaster Group, Inc.	3,940,000.00	2.00
US Joiner Holding Company	3,930,000.00	1.99
Medical Specialties Distributors, LLC	3,920,000.00	1.99
CRGT INC.	3,912,341.78	1.99
Grande Communications	3,900,092.26	1.98
Sun Products Corporation, The	3,882,654.03	1.97
FHC Health Systems, Inc. (Beacon Health Vista)	3,877,839.28	1.97
PGX Holdings, Inc.	3,803,571.43	1.93
N&B Industries, Inc.	3,776,343.60	1.92
PrimeLine Utility Services Holdings LLC	3,500,000.00	1.78
Zep Inc	3,482,500.00	1.77
LANDesk Group, Inc.	3,421,556.25	1.74
PSC Industrial Outsourcing, LP	3,004,650.00	1.52
1A Smart Start LLC	3,000,000.00	1.52
Advanced Lighting Technologies, Inc.	3,000,000.00	1.52
WireCo WorldGroup Inc.	3,000,000.00	1.52
Vestcom International, Inc.	2,982,109.46	1.51
Cengage Learning Holdings II LP	2,979,949.74	1.51
BBB Industries US Holdings, Inc.	2,977,500.00	1.51
CT Technologies Intermediate Hldgs, Inc	2,970,075.00	1.51
CCS Intermediate Holdings, LLC	2,962,500.00	1.50
Rovi Corporation	2,962,406.00	1.50
Integra Telecom Holdings, Inc	2,962,385.79	1.50
Chiron Merger Sub, Inc.	2,962,216.60	1.50
Consolidated Communications Holdings Inc	2,962,216.60	1.50
TPF II Power LLC and TPF II Covert Midco LLC	2,950,952.96	1.50
Avalign Technologies, Inc.	2,925,000.00	1.48
Hargray Holdings	2,895,293.81	1.47
Stafford Logistics, Inc.	2,854,780.47	1.45
Hunter Defense Technologies, Inc.	2,812,500.00	1.43
4L Technologies Inc	2,765,000.00	1.40
Otter Products. LLC	2,754,168.02	1.40





	Principal	
Issuer	Balance	% of C.P.A.
		4.40
GI Advo Opco, LLC	2,750,000.00	1.40
BarBri, Inc.	2,731,875.00	1.39
New Media General	2,717,813.06	1.38
Sandy Creek Energy Associates, L.P.	2,708,991.85	1.37
Alere Inc.	2,553,465.88	1.30
Gold Standard Baking, Inc.	2,487,500.00	1.26
Ravn Air Group, Inc.	2,484,375.00	1.26
Global Knowledge Training LLC	2,475,000.00	1.26
Getty Images, Inc.	2,162,866.72	1.10
CHS/Community Health Systems, Inc.	1,994,987.47	1.01
PlayPower, Inc.	1,990,000.00	1.01
Bestop, Inc.	1,980,000.00	1.00
GI KBS Merger Sub LLC	1,980,000.00	1.00
Bellisio Foods, Inc.	1,936,011.20	0.98
ANVC Merger Corp	1,891,209.96	0.96
CareStream Health, Inc.	1,856,203.16	0.94
Asurion, LLC	1,813,679.15	0.92
Vantiv, LLC	1,688,506.99	0.86
ELO Touch Solutions, Inc.	1,552,325.66	0.79
DJO Global Inc	1,496,240.60	0.76
Key Safety Systems, Inc.	1,481,250.00	0.75
Fender Musical Instruments Corporation	1,427,483.58	0.72
Gymboree Corporation, The	1,421,105.25	0.72
U.S. Shipping Corp	1,411,022.73	0.72
Charter Communications Inc.	1,000,000.00	0.51
MB Aerospace ACP Holdings II Corp.	1,000,000.00	0.51
Grifols Worldwide Operations USA Inc	997,461.93	0.51
Checkout Holding Corp	985,000.00	0.50
Novitex Acquisition, LLC	972,650.00	0.49
TWCC Holding Corp.	822,469.73	0.42

Total Collateral Portfolio	193,318,990.54	
Percent of C.P.A.	98.11	
Collateral Principal Amount (C.P.A.)	197,052,749.78	





			Principal
Industry Name	% of C.P.A.	Issuer Name	Balance
Aerospace and defense	2.89	ANVC Merger Corp	1,891,209.96
		Hunter Defense Technologies, Inc.	2,812,500.00
		MB Aerospace ACP Holdings II Corp.	1,000,000.00
Aerospace and defense			
			5,703,709.96
Automotive	5.27	BBB Industries US Holdings, Inc.	2,977,500.00
		Bestop, Inc.	1,980,000.00
		Crowne Group, LLC	3,950,000.00
		Key Safety Systems, Inc.	1,481,250.00
Automotive			
			10,388,750.00
Broadcast radio and television	1.80	Media General, Inc.	2,717,813.06
		TWCC Holding Corp.	822,469.73
Broadcast radio and television			
			3,540,282.79
Building and development	1.01	PlayPower, Inc.	1,990,000.00
Building and development			
			1,990,000.00
Business equipment and services	5.54	4L Technologies Inc	2,765,000.00
		BarBri, Inc.	2,731,875.00
		GI KBS Merger Sub LLC	1,980,000.00





Industry Name	% of C.P.A.	Issuer Name	Principal Balance
Business equipment and services	5.54	Global Knowledge Training LLC	2,475,000.00
		Novitex Acquisition, LLC	972,650.00
Business equipment and services			
			10,924,525.00
Cable and Satellite Television	1.98	CCO Safari III LLC	1,000,000.00
		Hargray Communications Group, Inc.	2,895,293.81
Cable and Satellite Television			
			3,895,293.81
Chemicals/ Plastics	1.77	Zep Inc	3,482,500.00
Chemicals/ Plastics			
			3,482,500.00
Conglomerate	3.99	Aristotle Corporation	3,980,000.00
		Sun Products Corporation, The	3,882,654.03
Conglomerate			
			7,862,654.03
Cosmetics/ Toiletries	2.80	Weiman Products, LLC	5,515,079.45
Cosmetics/ Toiletries			
			5,515,079.45
Ecological services and equipment	2.97	PSC Industrial Outsourcing, LP	3,004,650.00





Industry Name	% of C.P.A.	Issuer Name	Principal Balance
Ecological services and equipment	2.97	Stafford Logistics, Inc.	2,854,780.47
Ecological services and equipment			
			5,859,430.47
Electronics/ Electric	7.94	CRGT INC.	3,912,341.78
		ELO Touch Solutions, Inc.	1,552,325.66
		Landslide Holdings, Inc.	3,421,556.25
		PGX Holdings, Inc.	3,803,571.43
		Rovi Solutions Corporation	2,962,406.00
Electronics/ Electric			15,652,201.12
Farming/agriculture	2.02	Verdesian Life Sciences, LLC	3,981,279.12
Farming/agriculture			
			3,981,279.12
Financial intermediaries	0.86	Vantiv, LLC	1,688,506.99
Financial intermediaries			
			1,688,506.99
Food products	6.53	American Seafoods Group LLC	3,990,000.00
		Bellisio Foods, Inc.	1,936,011.20
		Gold Standard Baking, Inc.	2,487,500.00





Industry Name	% of C.P.A.	Issuer Name	Principal Balance
Food products	6.53	Nellson Nutraceutical, LLC	4,456,257.51
Food products			
			12,869,768.71
Food/ Drug Retailers	1.51	Vestcom International, Inc.	2,982,109.46
Food/ Drug Retailers			
			2,982,109.46
Forest products	2.00	Hoffmaster Group, Inc.	3,940,000.00
Forest products			
			3,940,000.00
Health care	17.87	Alere Inc.	2,553,465.88
		Avalign Technologies, Inc.	2,925,000.00
		CCS Intermediate Holdings, LLC	2,962,500.00
		CHS/Community Health Systems, Inc.	1,994,987.47
		CT Technologies Intermediate Hldgs, Inc	2,970,075.00
		Carestream Health, Inc., Onex Carestream	1,856,203.16
			4 400 240 00
		DJO Finance LLC	1,496,240.60
		FHC Health Systems, Inc. (Beacon Health Vista) GI Advo Opco, LLC	3,877,839.28 2,750,000.00
		Grifols Worldwide Operations USA Inc	997,461.93
		Joerns Healthcare, LLC	3,940,026.46
			-,,





Industry Name	% of C.P.A.	Issuer Name	Principal Balance
		Kinetic Concepts, Inc.	2,962,216.60
		Medical Specialties Distributors, LLC	3,920,000.00
Health care			
			35,206,016.38
Home furnishings	3.44	Advanced Lighting Technologies, Inc.	3,000,000.00
		Nielsen & Bainbridge, LLC	3,776,343.60
Home furnishings			
			6,776,343.60
Industrial equipment	1.52	WireCo WorldGroup Inc.	3,000,000.00
Industrial equipment			
			3,000,000.00
Leisure Goods/ Activities/ Movies	3.64	1A Smart Start LLC	3,000,000.00
		Fender Musical Instruments Corporation	1,427,483.58
		Otter Products, LLC	2,754,168.02
Leisure Goods/ Activities/ Movies			
			7,181,651.60
Property & Casualty Insurance	0.92	Asurion, LLC	1,813,679.15
Property & Casualty Insurance			
			1,813,679.15



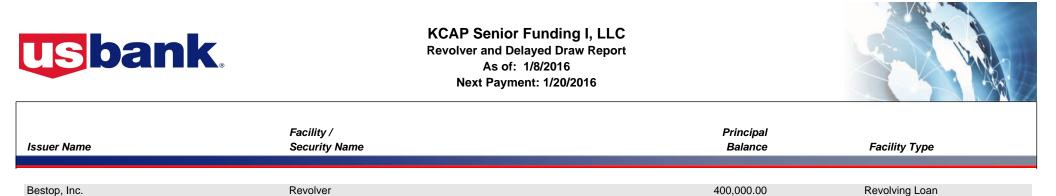


Industry Name	% of C.P.A.	Issuer Name	Principal Balance
Publishing	5.50	Cengage Learning Acquisitions, Inc.	2,979,949.74
		Checkout Holding Corp	985,000.00
		Getty Images, Inc.	2,162,866.72
		Harland Clarke Holdings Corp.	4,706,250.00
Publishing			
			10,834,066.46
Retailers (Except Food and Drugs)	0.72	Gymboree Corporation, The	1,421,105.25
Retailers (Except Food and Drugs)			
			1,421,105.25
Surface transport	3.97	Ravn Air Group, Inc.	2,484,375.00
		U.S. Shipping Corp	1,411,022.73
		US Joiner Holding Company	3,930,000.00
Surface transport			
			7,825,397.73
Telecommunications	4.99	Consolidated Communications, Inc.	2,962,216.60
		Grande Communications	3,900,092.26
		Integra Telecom Holdings, Inc	2,962,385.79
Telecommunications			





			Principal
Industry Name	% of C.P.A.	Issuer Name	Balance
Utilities	4.65	PrimeLine Utility Services LLC	3,500,000.00
		Sandy Creek Energy Associates, L.P.	2,708,991.85
		TPF II Power LLC and TPF II Covert Midco LLC	2,950,952.96
Utilities			
			9,159,944.81
	Total Collateral Portfolio	193,318,990.54	
	Collateral Principal Amount (C.P.A.)	197,052,749.78	



400,000.00

Total	400,000.00	
Collateral Principal Amount	197,052,749.78	
% of C.P.A.	Passed	
Result Value	0.2%	
Limit	10.0%	





Issuer Name	Facility / Security Name	Principal Balance
4L Technologies Inc	Term Loan	2,765,000.00
Asurion, LLC	First Lien Term Loan	896,047.64
Asurion, LLC	New Term Loan B	917,631.51
BBB Industries US Holdings, Inc.	Term Loan	2,977,500.00
CT Technologies Intermediate Hldgs, Inc	New Term Loan	2,970,075.00
Carestream Health, Inc., Onex Carestream Finance LP	Term Loan	1,856,203.16
Cengage Learning Acquisitions, Inc.	Term Loan	2,979,949.74
Checkout Holding Corp	Term Loan	985,000.00
FHC Health Systems, Inc. (Beacon Health Vista)	Term Loan	3,877,839.28
Getty Images, Inc.	New Term Loan	2,162,866.72
Gymboree Corporation, The	New Term Loan	1,421,105.25
Harland Clarke Holdings Corp.	Term Loan B-4	1,425,000.00
Harland Clarke Holdings Corp.	Term Loan B3	3,281,250.00
Hoffmaster Group, Inc.	Term Loan	3,940,000.00
Key Safety Systems, Inc.	Term Loan	1,481,250.00
Landslide Holdings, Inc.	Term Loan	3,421,556.25
PrimeLine Utility Services LLC	Term Loan	3,500,000.00
Sun Products Corporation, The	Term Loan B	3,882,654.03
U.S. Shipping Corp	Term Loan B-2	1,411,022.73
Verdesian Life Sciences, LLC	Term Loan	3,981,279.12
Vestcom International, Inc.	Term Loan	2,982,109.46
Zep Inc	Term Loan	3,482,500.00

56,597,839.89

Total	56,597,839.89
% of C.P.A.	28.72%
Limit	30.00%
Test Result	Passed











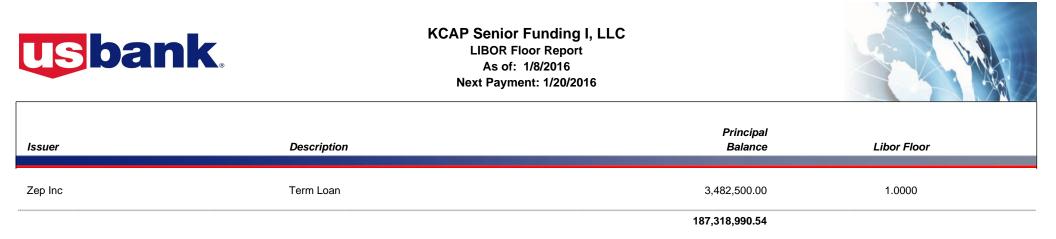


		Principal	
Issuer	Description	Balance	Libor Floor
1A Smart Start LLC	Term Loan	3.000.000.00	1.0000
4L Technologies Inc	Term Loan	2,765,000.00	1.0000
ANVC Merger Corp	Term Loan	1,891,209.96	1.0000
Alere Inc.	Term Loan B	2,553,465.88	1.0000
American Seafoods Group LLC	First Lien Term Loan	3,990,000.00	1.0000
Aristotle Corporation	Term Loan B (1st Lien)	3,980,000.00	1.0000
Asurion, LLC	First Lien Term Loan	896.047.64	1.0000
Asurion, LLC	New Term Loan B	917,631.51	1.2500
Avalign Technologies, Inc.	First Lien Term Loan	2,925,000.00	1.0000
BBB Industries US Holdings, Inc.	Term Loan	2.977.500.00	1.0000
BarBri, Inc.	Term Loan B	2,731,875.00	1.0000
Bellisio Foods, Inc.	Term Loan B	1,936,011.20	1.0000
Bestop, Inc.	Revolver	400.000.00	1.0000
Bestop, Inc.	Term Loan	1,580,000.00	1.0000
CCO Safari III LLC	Term Loan I	1,000,000.00	0.7500
CCS Intermediate Holdings, LLC	Term Loan (1st Lien)	2.962.500.00	1.0000
CHS/Community Health Systems, Inc.	Term Loan H	1,994,987.47	1.0000
CRGT INC.	Term Loan	3,912,341.78	1.0000
CT Technologies Intermediate Hldgs, Inc	New Term Loan	2,970,075.00	1.0000
Carestream Health, Inc., Onex Carestream Finance	Term Loan	1,856,203.16	1.0000
LP		1,000,200.10	1.0000
Cengage Learning Acquisitions, Inc.	Term Loan	2,979,949.74	1.0000
Checkout Holding Corp	Term Loan	985,000.00	1.0000
Consolidated Communications, Inc.	Term Loan B	2,962,216.60	1.0000
Crowne Group, LLC	Term Loan	3,950,000.00	1.0000
DJO Finance LLC	Term Loan	1,496,240.60	1.0000
ELO Touch Solutions, Inc.	First Lien Term Loan	1,552,325.66	1.5000
FHC Health Systems, Inc. (Beacon Health Vista)	Term Loan	3,877,839.28	1.0000
Fender Musical Instruments Corporation	Term Loan	1,427,483.58	1.2500
GI Advo Opco, LLC	Term Loan	2,750,000.00	1.0000
GI KBS Merger Sub LLC	Term Loan	1,980,000.00	1.0000
Getty Images, Inc.	New Term Loan	2,162,866.72	1.2500
Global Knowledge Training LLC	Term Loan	2,475,000.00	1.0000
Gold Standard Baking, Inc.	Term Loan (1st Lien)	2,487,500.00	1.0000
Grande Communications	Term Loan	3,900,092.26	1.0000
Grifols Worldwide Operations USA Inc	Term Loan	997,461.93	0.0000





		Principal	
Issuer	Description	Balance	Libor Floor
Gymboree Corporation, The	New Term Loan	1,421,105.25	1.5000
Hargray Communications Group, Inc.	Term Loan	2,895,293.81	1.0000
Harland Clarke Holdings Corp.	Term Loan B-4	1,425,000.00	1.0000
Harland Clarke Holdings Corp.	Term Loan B3	3,281,250.00	1.5000
Hoffmaster Group, Inc.	Term Loan	3,940,000.00	1.0000
Hunter Defense Technologies, Inc.	Term Loan	2,812,500.00	1.0000
Integra Telecom Holdings, Inc	Term Loan	2,962,385.79	1.0000
Joerns Healthcare, LLC	Term Loan	3,940,026.46	1.0000
Key Safety Systems, Inc.	Term Loan	1,481,250.00	1.0000
Kinetic Concepts, Inc.	Term Loan E-1	2,962,216.60	1.0000
Landslide Holdings, Inc.	Term Loan	3,421,556.25	1.0000
MB Aerospace ACP Holdings II Corp.	Term Loan	1,000,000.00	1.0000
Media General, Inc.	Term Loan B	2,717,813.06	1.0000
Medical Specialties Distributors, LLC	Term Loan	3,920,000.00	1.0000
Nellson Nutraceutical, LLC	Term Loan A1	2,748,881.29	1.0000
Nellson Nutraceutical, LLC	Term Loan A2	1,707,376.22	1.0000
Nielsen & Bainbridge, LLC	Term Loan	3,776,343.60	1.0000
Novitex Acquisition, LLC	Term Loan B-2	972.650.00	1.2500
Otter Products, LLC	Term Loan B	2,754,168.02	1.0000
PGX Holdings, Inc.	Term Loan	3,803,571.43	1.0000
PSC Industrial Outsourcing, LP	Term Loan (1st Lien)	3,004,650.00	1.0000
PlayPower, Inc.	Term Loan (1st Lien)	1,990,000.00	1.0000
PrimeLine Utility Services LLC	Term Loan	3,500,000.00	1.0000
Ravn Air Group, Inc.	Term Loan (1st Lien)	2,484,375.00	1.0000
Rovi Solutions Corporation	Term Loan B	2,962,406.00	0.7500
Sandy Creek Energy Associates, L.P.	Term Loan	2,708,991.85	1.0000
Stafford Logistics, Inc.	Term Loan	2,854,780.47	1.0000
Sun Products Corporation, The	Term Loan B	3,882,654.03	1.2500
TPF II Power LLC and TPF II Covert Midco LLC	Term Loan B	2,950,952.96	1.0000
TWCC Holding Corp.	Term Loan	822,469.73	0.7500
U.S. Shipping Corp	Term Loan B-2	1,411,022.73	1.0000
US Joiner Holding Company	First Lien Term Loan	3,930,000.00	1.0000
Vantiv, LLC	Term Loan B	1,688,506.99	0.7500
Verdesian Life Sciences, LLC	Term Loan	3,981,279.12	1.0000
Vestcom International, Inc.	Term Loan	2,982,109.46	1.0000
Weiman Products, LLC	Term Loan	5,515,079.45	1.0000











Issuer	Description	Principal Balance	Credit Est. Date
	Description		Dute
1A Smart Start LLC	Term Loan	3,000,000.00	Sep 3 2015
Advanced Lighting Technologies, Inc.	10.500% - 06/2019	3,000,000.00	May 1 2014
BarBri, Inc.	Term Loan B	2,731,875.00	Jun 27 2014
Gold Standard Baking, Inc.	Term Loan (1st Lien)	2,487,500.00	Jun 2 2015
Hunter Defense Technologies, Inc.	Term Loan	2,812,500.00	Aug 15 2014
Joerns Healthcare, LLC	Term Loan	3,940,026.46	Apr 17 2014
Ravn Air Group, Inc.	Term Loan (1st Lien)	2,484,375.00	Sep 2 2015
US Joiner Holding Company	First Lien Term Loan	3,930,000.00	May 20 2014
Weiman Products, LLC	Term Loan	5,515,079.45	Jun 27 2014

29,901,355.91





	Description	Principal	Credit Est.
Issuer	Description	Balance	Date
1A Smart Start LLC	Term Loan	3,000,000.00	Sep 3 2015
Advanced Lighting Technologies, Inc.	10.500% - 06/2019	3,000,000.00	Apr 28 2014
BarBri, Inc.	Term Loan B	2,731,875.00	May 16 2014
Gold Standard Baking, Inc.	Term Loan (1st Lien)	2,487,500.00	Jun 2 2015
Hunter Defense Technologies, Inc.	Term Loan	2,812,500.00	Feb 3 2015
Joerns Healthcare, LLC	Term Loan	3,940,026.46	Apr 17 2014
Ravn Air Group, Inc.	Term Loan (1st Lien)	2,484,375.00	Sep 2 2015
US Joiner Holding Company	First Lien Term Loan	3,930,000.00	Apr 17 2015
Weiman Products, LLC	Term Loan	5,515,079.45	Dec 1 2014

29,901,355.91





	Diversity	Industry		Issuer	Principa
Industry	Score	Score	Issuer	Score	Balanc
Aerospace & Defense	1.50	2.05	ANVC Merger Corp	0.6848	1,891,209.9
			Hunter Defense Technologies, Inc.	1.0000	2,812,500.0
			MB Aerospace ACP Holdings II Corp.	0.3621	1,000,000.0
Aerospace & Defense					
					5,703,709.9
Automotive	2.10	3.25	BBB Industries US Holdings, Inc.	1.0000	2,977,500.0
			Bestop, Inc.	0.7169	1,980,000.0
			Crowne Group, LLC	1.0000	3,950,000.0
			Key Safety Systems, Inc.	0.5364	1,481,250.0
Automotive					
					10,388,750.0
Banking, Finance, Insurance & Real Estate	1.15	1.27	Asurion, LLC	0.6567	1,813,679.1
			Vantiv, LLC	0.6114	1,688,506.9
Banking, Finance, Insurance & Real Estate					
					3,502,186.1
Beverage, Food & Tobacco	2.20	3.60	American Seafoods Group LLC	1.0000	3,990,000.0
			Bellisio Foods, Inc.	0.7010	1,936,011.2
			Gold Standard Baking, Inc.	0.9007	2,487,500.0
			Knel Acquisition LLC	1.0000	4,456,257.5
Beverage, Food & Tobacco					

12,869,768.71





Industry	Diversity Score	Industry Score	Issuer	Issuer Score	Principal Balance
Capital Equipment	1.00	1.00	WireCo WorldGroup Inc.	1.0000	3,000,000.00
Capital Equipment					
					3,000,000.00
Chemicals, Plastics & Rubber	1.00	1.00	Zep Inc	1.0000	3,482,500.00
Chemicals, Plastics & Rubber					
					3,482,500.00
Construction & Building	0.70	0.72	PlayPower, Inc.	0.7206	1,990,000.00
Construction & Building					
					1,990,000.00
Consumer goods: Durable	2.17	3.51	Advanced Lighting Technologies, Inc.	1.0000	3,000,000.00
			Fender Musical Instruments Corporation	0.5169	1,427,483.58
			N&B Industries, Inc.	1.0000	3,776,343.60
			Otter Products, LLC	0.9973	2,754,168.02
Consumer goods: Durable					
					10,957,995.20
Consumer goods: Non-durable	2.67	5.00	1A Smart Start LLC	1.0000	3,000,000.00
			4L Technologies Inc	1.0000	2,765,000.00
			Aristotle Corporation	1.0000	3,980,000.00
			Sun Products Corporation, The	1.0000	3,882,654.03





Industry	Diversity Score	Industry Score	Issuer	Issuer Score	Principal Balance
Consumer goods: Non-durable	2.67	5.00	Weiman Products, LLC	1.0000	5,515,079.45
Consumer goods: Non-durable					
					19,142,733.48
Energy: Electricity	1.00	1.00	PrimeLine Utility Services Holdings LLC	1.0000	3,500,000.00
Energy: Electricity					
					3,500,000.00
Environmental Industries	2.00	3.00	PSC Industrial Outsourcing, LP	1.0000	3,004,650.00
			Stafford Logistics, Inc.	1.0000	2,854,780.47
			Verdesian Life Sciences, LLC	1.0000	3,981,279.12
Environmental Industries					
					9,840,709.59
Forest Products & Paper	1.00	1.00	Hoffmaster Group, Inc.	1.0000	3,940,000.00
Forest Products & Paper					
					3,940,000.00
Healthcare & Pharmaceuticals	4.12	11.22	Alere Inc.	0.9246	2,553,465.88
			Avalign Technologies, Inc.	1.0000	2,925,000.00
			CCS Intermediate Holdings, LLC	1.0000	2,962,500.00
			CHS/Community Health Systems, Inc.	0.7224	1,994,987.47
			CT Technologies Intermediate Hldgs, Inc	1.0000	2,970,075.00
			CareStream Health, Inc.	0.6721	1,856,203.16
			Chiron Merger Sub, Inc.	1.0000	2,962,216.60





Industry	Diversity Score	Industry Score	Issuer	Issuer Score	Principal Balance
Healthcare & Pharmaceuticals	4.12	11.22	DJO Global Inc	0.5418	1,496,240.60
			FHC Health Systems, Inc. (Beacon Health Vista)	1.0000	3,877,839.28
			GI Advo Opco, LLC	0.9958	2,750,000.00
			Grifols Worldwide Operations USA Inc	0.3612	997,461.93
			Joerns Healthcare, LLC	1.0000	3,940,026.46
			Medical Specialties Distributors, LLC	1.0000	3,920,000.00
Healthcare & Pharmaceuticals					
					35,206,016.38
High Tech Industries	2.20	3.56	CRGT INC.	1.0000	3,912,341.78
			ELO Touch Solutions, Inc.	0.5621	1,552,325.66
			LANDesk Group, Inc.	1.0000	3,421,556.25
			Rovi Corporation	1.0000	2,962,406.00
High Tech Industries					44 0 40 000 00
					11,848,629.69
Media: Advertising, Printing & Publishing	2.03	3.14	Cengage Learning Holdings II LP	1.0000	2,979,949.74
			Checkout Holding Corp	0.3567	985,000.00
			Getty Images, Inc.	0.7832	2,162,866.72
			Harland Clarke Holdings Corp.	1.0000	4,706,250.00
Media: Advertising, Printing & Publishing					
					10,834,066.46
Media: Broadcasting & Subscription	1.80	2.64	Charter Communications Inc.	0.3621	1,000,000.00
			Hargray Holdings	1.0000	2,895,293.81
			New Media General	0.9841	2,717,813.06





Industry	Diversity Score	Industry Score	Issuer	lssuer Score	Principal Balance
Media: Broadcasting & Subscription	1.80	2.64	TWCC Holding Corp.	0.2978	822,469.73
Media: Broadcasting & Subscription					
					7,435,576.60
Retail	1.25	1.51	Gymboree Corporation, The	0.5146	1,421,105.25
			Vestcom International, Inc.	1.0000	2,982,109.46
Retail					
					4,403,214.71
Services: Business	1.50	1.97	GI KBS Merger Sub LLC	0.7169	1,980,000.00
			Global Knowledge Training LLC	0.8962	2,475,000.00
			Novitex Acquisition, LLC	0.3522	972,650.00
Services: Business					
					5,427,650.00
Services: Consumer	1.50	1.99	BarBri, Inc.	0.9892	2,731,875.00
			PGX Holdings, Inc.	1.0000	3,803,571.43
Services: Consumer					
					6,535,446.43
Telecommunications	2.00	3.00	Consolidated Communications Holdings Inc	1.0000	2,962,216.60
			Grande Communications	1.0000	3,900,092.26
			Integra Telecom Holdings, Inc	1.0000	2,962,385.79

Usbank .



Industry	Diversity Score	Industry Score	Issuer	lssuer Score	Principal Balance
Telecommunications					
					9,824,694.65
Transportation: Cargo	1.25	1.51	U.S. Shipping Corp	0.5109	1,411,022.73
			US Joiner Holding Company	1.0000	3,930,000.00
Transportation: Cargo					
					5,341,022.73
Transportation: Consumer	0.90	0.90	Ravn Air Group, Inc.	0.8996	2,484,375.00
Transportation: Consumer					
					2,484,375.00
Utilities: Electric	1.50	1.98	Sandy Creek Energy Associates, L.P.	0.9809	2,708,991.85
			TPF II Power LLC and TPF II Covert Midco LLC	1.0000	2,950,952.96
Utilities: Electric					

5,659,944.81

Average Par Amount	2,761,699.86	
Number of Obligors	70	
Aggregate Obligor Par Amount	193,318,990.54	
Diversity Score	39	
Minimum Diversity Score Allowed	33	
Test Result	Passed	



KCAP Senior Funding I, LLC Maximum Moody's Weighted Average Rating Factor Report As of: 1/8/2016 Next Payment: 1/20/2016



Issuer	Description	Principal Balance	Rating	Rating Factor	Weighted Rating Factor
1A Smart Start LLC	Term Loan	3,000,000.00	*	*	*
4L Technologies Inc	Term Loan	2,765,000.00	B2	2,720.00	7,520,800,000.00
ANVC Merger Corp	Term Loan	1,891,209.96	B3	3,490.00	6,600,322,760.40
Advanced Lighting Technologies, Inc.	10.500% - 06/2019	3,000,000.00	*	*	*
Alere Inc.	Term Loan B	2,553,465.88	B2	2,720.00	6,945,427,193.60
American Seafoods Group LLC	First Lien Term Loan	3,990,000.00	B3	3,490.00	13,925,100,000.00
Aristotle Corporation	Term Loan B (1st Lien)	3,980,000.00	B3	3,490.00	13,890,200,000.00
Asurion, LLC	First Lien Term Loan	896,047.64	B2	2,720.00	2,437,249,580.80
Asurion, LLC	New Term Loan B	917,631.51	B2	2,720.00	2,495,957,707.20
Avalign Technologies, Inc.	First Lien Term Loan	2,925,000.00	B3	3,490.00	10,208,250,000.00
BBB Industries US Holdings, Inc.	Term Loan	2,977,500.00	B2	2,720.00	8,098,800,000.00
BarBri, Inc.	Term Loan B	2,731,875.00	*	*	*
Bellisio Foods, Inc.	Term Loan B	1,936,011.20	Caa1	4,770.00	9,234,773,424.00
Bestop, Inc.	Revolver	400,000.00	B3	3,490.00	1,396,000,000.00
Bestop, Inc.	Term Loan	1,580,000.00	B3	3,490.00	5,514,200,000.00
CCO Safari III LLC	Term Loan I	1,000,000.00	Ba2	1,350.00	1,350,000,000.00
CCS Intermediate Holdings, LLC	Term Loan (1st Lien)	2,962,500.00	Caa1	4,770.00	14,131,125,000.00
CHS/Community Health Systems, Inc.	Term Loan H	1,994,987.47	B2	2,720.00	5,426,365,918.40
CRGT INC.	Term Loan	3,912,341.78	Caa1	4,770.00	18,661,870,290.60
CT Technologies Intermediate Hldgs, Inc	New Term Loan	2,970,075.00	B2	2,720.00	8,078,604,000.00
Carestream Health, Inc., Onex Carestream Finance LP	Term Loan	1,856,203.16	B2	2,720.00	5,048,872,595.20
Cengage Learning Acquisitions, Inc.	Term Loan	2,979,949.74	B2	2,720.00	8,105,463,292.80
Checkout Holding Corp	Term Loan	985,000.00	Caa1	4,770.00	4,698,450,000.00
Consolidated Communications, Inc.	Term Loan B	2,962,216.60	B1	2,220.00	6,576,120,852.00
Crowne Group, LLC	Term Loan	3,950,000.00	B3	3,490.00	13,785,500,000.00
DJO Finance LLC	Term Loan	1,496,240.60	B3	3,490.00	5,221,879,694.00
ELO Touch Solutions, Inc.	First Lien Term Loan	1,552,325.66	Caa2	6,500.00	10,090,116,790.00
FHC Health Systems, Inc. (Beacon Health Vista)	Term Loan	3,877,839.28	B2	2,720.00	10,547,722,841.60
Fender Musical Instruments Corporation	Term Loan	1,427,483.58	B2	2,720.00	3,882,755,337.60
GI Advo Opco, LLC	Term Loan	2,750,000.00	B3	3,490.00	9,597,500,000.00
GI KBS Merger Sub LLC	Term Loan	1,980,000.00	B3	3,490.00	6,910,200,000.00
Getty Images, Inc.	New Term Loan	2,162,866.72	Caa1	4,770.00	10,316,874,254.40
Global Knowledge Training LLC	Term Loan	2,475,000.00	B2	2,720.00	6,732,000,000.00
Gold Standard Baking, Inc.	Term Loan (1st Lien)	2,487,500.00	*	*	*
Grande Communications	Term Loan	3,900,092.26	B2	2,720.00	10,608,250,947.20
Grifols Worldwide Operations USA Inc	Term Loan	997,461.93	Ba2	1,350.00	1,346,573,605.50
Gymboree Corporation, The	New Term Loan	1,421,105.25	Caa1	4,770.00	6,778,672,042.50
Hargray Communications Group, Inc.	Term Loan	2,895,293.81	B2	2,720.00	7,875,199,163.20



KCAP Senior Funding I, LLC Maximum Moody's Weighted Average Rating Factor Report As of: 1/8/2016 Next Payment: 1/20/2016



Issuer	Description	Principal Balance	Rating	Rating Factor	Weighted Rating Factor
Harland Clarke Holdings Corp.	Term Loan B-4	1,425,000.00	B2	2,720.00	3,876,000,000.00
Harland Clarke Holdings Corp.	Term Loan B3	3,281,250.00	B2	2,720.00	8,925,000,000.00
Hoffmaster Group, Inc.	Term Loan	3,940,000.00	B3	3,490.00	13,750,600,000.00
Hunter Defense Technologies, Inc.	Term Loan	2,812,500.00	*	*	*
Integra Telecom Holdings, Inc	Term Loan	2,962,385.79	B3	3,490.00	10,338,726,407.10
Joerns Healthcare, LLC	Term Loan	3,940,026.46	*	*	*
Key Safety Systems, Inc.	Term Loan	1,481,250.00	B1	2,220.00	3,288,375,000.00
Kinetic Concepts, Inc.	Term Loan E-1	2,962,216.60	B3	3,490.00	10,338,135,934.00
Landslide Holdings, Inc.	Term Loan	3,421,556.25	B3	3,490.00	11,941,231,312.50
MB Aerospace ACP Holdings II Corp.	Term Loan	1,000,000.00	B3	3,490.00	3,490,000,000.00
Media General, Inc.	Term Loan B	2,717,813.06	B1	2,220.00	6,033,544,993.20
Medical Specialties Distributors, LLC	Term Loan	3,920,000.00	B3	3,490.00	13,680,800,000.00
Nellson Nutraceutical, LLC	Term Loan A1	2,748,881.29	B2	2,720.00	7,476,957,108.80
Nellson Nutraceutical, LLC	Term Loan A2	1,707,376.22	B2	2,720.00	4,644,063,318.40
Nielsen & Bainbridge, LLC	Term Loan	3,776,343.60	B2	2,720.00	10,271,654,592.00
Novitex Acquisition, LLC	Term Loan B-2	972,650.00	B3	3,490.00	3,394,548,500.00
Otter Products, LLC	Term Loan B	2,754,168.02	B1	2,220.00	6,114,253,004.40
PGX Holdings, Inc.	Term Loan	3,803,571.43	B2	2,720.00	10,345,714,289.60
PSC Industrial Outsourcing, LP	Term Loan (1st Lien)	3,004,650.00	B2	2,720.00	8,172,648,000.00
PlayPower, Inc.	Term Loan (1st Lien)	1,990,000.00	B3	3,490.00	6,945,100,000.00
PrimeLine Utility Services LLC	Term Loan	3,500,000.00	B3	3,490.00	12,215,000,000.00
Ravn Air Group, Inc.	Term Loan (1st Lien)	2,484,375.00	*	*	*
Rovi Solutions Corporation	Term Loan B	2,962,406.00	B1	2,220.00	6.576,541,320.00
Sandy Creek Energy Associates, L.P.	Term Loan	2,708,991.85	B2	2,720.00	7,368,457,832.00
Stafford Logistics, Inc.	Term Loan	2,854,780.47	Caa1	4,770.00	13,617,302,841.90
Sun Products Corporation, The	Term Loan B	3,882,654.03	B3	3,490.00	13,550,462,564.70
TPF II Power LLC and TPF II Covert Midco LLC	Term Loan B	2,950,952.96	B2	2,720.00	8,026,592,051.20
TWCC Holding Corp.	Term Loan	822,469.73	B2	2,720.00	2,237,117,665.60
U.S. Shipping Corp	Term Loan B-2	1,411,022.73	B2	2,720.00	3,837,981,825.60
US Joiner Holding Company	First Lien Term Loan	3,930,000.00	*	*	*
Vantiv, LLC	Term Loan B	1,688,506.99	Ba3	1,766.00	2,981,903,344.34
Verdesian Life Sciences, LLC	Term Loan	3,981,279.12	B3	3,490.00	13,894,664,128.80
Vestcom International, Inc.	Term Loan	2,982,109.46	B2	2,720.00	8,111,337,731.20
Weiman Products, LLC	Term Loan	5,515,079.45	*	*	*
WireCo WorldGroup Inc.	9.000% - 05/2017	3,000,000.00	Caa2	6,500.00	19,500,000,000.00
Zep Inc	Term Loan	3,482,500.00	B3	3,490.00	12,153,925,000.00
		102 219 000 EA			

193,318,990.54



KCAP Senior Funding I, LLC Maximum Moody's Weighted Average Rating Factor Report As of: 1/8/2016 Next Payment: 1/20/2016



lssuer	Description	Principal Balance	Rating	Rating Factor	Weighted Rating Factor
	Weighted Average Rating		3,281		
	Weighted Average Rating Maximum Weighted Average Rating		3,300		
	Test Result		Passed		





Issuer	Description	Principal Balance	Coupon	Coupon Type	Weighted Coupon
Advanced Lighting Technologies, Inc. WireCo WorldGroup Inc.	10.500% - 06/2019 9.000% - 05/2017	3,000,000.00 3,000,000.00	10.500 9.000	Fixed Fixed	31,500,000.00 27,000,000.00
		6,000,000.00			58,500,000.00
	Weighted Average Coupon (%)		9.7500		
	Adjusted Excess Spread (%)		0.0000		
	Adjusted Weighted Avg Coupon (%) Minimum Weighted Avg Coupon (%)		9.7500 5.2500		
	Test Result		Passed		





la sur su	Description	Principal		0	Weighted
Issuer	Description	Balance	All-In Rate	Spread	Factor
1A Smart Start LLC	Term Loan	3,000,000.00	5.750	5.43	16,298,550.00
4L Technologies Inc	Term Loan	2,763,157.89	5.500	5.18	14,321,032.87
4L Technologies Inc	Term Loan	1,842.11	7.000	6.68	12,310.54
ANVC Merger Corp	Term Loan	1,891,209.96	5.500	5.18	9,801,857.54
Alere Inc.	Term Loan B	2,553,465.88	4.250	3.93	10,042,398.29
American Seafoods Group LLC	First Lien Term Loan	3,814,814.81	6.000	5.68	21,679,020.34
American Seafoods Group LLC	First Lien Term Loan	64,074.08	6.000	5.68	364,123.39
American Seafoods Group LLC	First Lien Term Loan	111,111.11	6.000	5.68	631,427.77
Aristotle Corporation	Term Loan B (1st Lien)	3,956,923.08	5.500	5.18	20,508,138.79
Aristotle Corporation	Term Loan B (1st Lien)	2,307.69	7.000	6.68	15,421.95
Aristotle Corporation	Term Loan B (1st Lien)	20,769.23	5.500	5.18	107,643.80
Asurion, LLC	First Lien Term Loan	896,047.64	5.000	4.68	4,196,056.69
Asurion, LLC	New Term Loan B	917,631.51	5.000	4.68	4,297,130.72
Avalign Technologies, Inc.	First Lien Term Loan	2,925,000.00	5.500	5.18	15,159,836.25
BBB Industries US Holdings, Inc.	Term Loan	2,977,500.00	6.000	5.68	16,920,685.88
BarBri, Inc.	Term Loan B	2,731,875.00	4.500	4.18	11,427,023.34
Bellisio Foods, Inc.	Term Loan B	1,936,011.20	5.250	4.93	9,550,052.85
Bestop, Inc.	Revolver	360,000.00	0.500	0.50	180,000.00
Bestop, Inc.	Revolver	40,000.00	6.250	5.93	237,314.00
Bestop, Inc.	Term Loan	1,580,000.00	6.250	5.93	9,373,903.00
CCO Safari III LLC	Term Loan I	1,000,000.00	3.500	3.18	3,182,850.00
CCS Intermediate Holdings, LLC	Term Loan (1st Lien)	2,962,500.00	5.000	4.68	13,872,943.13
CHS/Community Health Systems, Inc.	Term Loan H	1,994,987.47	4.000	3.68	7,347,239.60
CRGT INC.	Term Loan	3,912,341.78	7.500	7.18	28,101,764.15
CT Technologies Intermediate Hldgs, Inc	New Term Loan	2,970,075.00	5.250	4.93	14,650,934.46
Carestream Health, Inc., Onex Carestream Finance LP	Term Loan	1,856,203.16	5.000	4.68	8,692,320.97
Cengage Learning Acquisitions, Inc.	Term Loan	2,979,949.74	7.000	6.68	19,914,557.12
Checkout Holding Corp	Term Loan	985,000.00	4.500	4.18	4,120,107.25
Consolidated Communications, Inc.	Term Loan B	2,962,216.60	4.250	3.93	11,649,953.56
Crowne Group, LLC	Term Loan	3,950,000.00	6.000	5.68	22,447,257.50
DJO Finance LLC	Term Loan	726,453.82	4.250	3.93	2,857,033.91
DJO Finance LLC	Term Loan	769,786.78	4.250	3.93	3,027,455.94
ELO Touch Solutions, Inc.	First Lien Term Loan	1,552,325.66	8.000	7.68	11,926,285.20
FHC Health Systems, Inc. (Beacon Health Vista)	Term Loan	3,877,839.28	5.000	4.68	18,159,339.67
Fender Musical Instruments Corporation	Term Loan	1,427,483.58	5.750	5.43	7,755,304.17
GI Advo Opco, LLC	Term Loan	2,750,000.00	5.500	5.18	14,252,837.50
GI KBS Merger Sub LLC	Term Loan	1,980,000.00	6.000	5.68	11,252,043.00
Getty Images, Inc.	New Term Loan	2,162,866.72	4.750	4.43	9,587,663.74





Issuer	Description	Principal Balance	All-In Rate	Spread	Weighted Factor
	Description	Balance		Spreau	Facior
Global Knowledge Training LLC	Term Loan	2,475,000.00	6.500	6.18	15,302,553.75
Gold Standard Baking, Inc.	Term Loan (1st Lien)	2,293,577.98	5.250	4.93	11,313,876.14
Gold Standard Baking, Inc.	Term Loan (1st Lien)	1,261.47	6.750	6.43	8,114.85
Gold Standard Baking, Inc.	Term Loan (1st Lien)	192,660.55	5.250	4.93	950,365.59
Grande Communications	Term Loan	3,900,092.26	4.500	4.18	16,313,500.91
Grifols Worldwide Operations USA Inc	Term Loan	997,461.93	3.232	3.00	2,992,385.79
Gymboree Corporation, The	New Term Loan	1,421,105.25	5.000	4.68	6,654,822.72
Hargray Communications Group, Inc.	Term Loan	80,721.31	5.250	4.93	398,186.11
Hargray Communications Group, Inc.	Term Loan	2,814,572.50	5.250	4.93	13,883,863.96
Harland Clarke Holdings Corp.	Term Loan B-4	59,406.25	6.000	5.68	337,596.81
Harland Clarke Holdings Corp.	Term Loan B-4	406,250.00	6.000	5.68	2,308,657.81
Harland Clarke Holdings Corp.	Term Loan B-4	923,750.00	6.000	5.68	5,249,532.69
Harland Clarke Holdings Corp.	Term Loan B-4	35,593.75	6.000	5.68	202,273.94
Harland Clarke Holdings Corp.	Term Loan B3	351,166.67	7.000	6.68	2,346,794.18
Harland Clarke Holdings Corp.	Term Loan B3	2,482,083.33	7.000	6.68	16,587,390.58
Harland Clarke Holdings Corp.	Term Loan B3	448,000.00	7.000	6.68	2,993,916.80
Hoffmaster Group, Inc.	Term Loan	3,940,000.00	5.250	4.93	19,435,429.00
Hunter Defense Technologies, Inc.	Term Loan	2,812,500.00	6.500	6.18	17,389,265.63
Integra Telecom Holdings, Inc	Term Loan	1,522,842.64	5.250	4.93	7,511,954.32
Integra Telecom Holdings, Inc	Term Loan	929.742.57	5.250	4.93	4,586,280.64
Integra Telecom Holdings, Inc	Term Loan	509,800.58	5.250	4.93	2,514,769.79
Joerns Healthcare, LLC	Term Loan	523,896.15	6.000	5.68	2,977,223.24
Joerns Healthcare, LLC	Term Loan	3,416,130.31	6.000	5.68	19,413,356.13
Key Safety Systems, Inc.	Term Loan	1,481,250.00	4.750	4.43	6,566,159.06
Kinetic Concepts, Inc.	Term Loan E-1	2,962,216.60	4.500	4.18	12,390,507.71
Landslide Holdings, Inc.	Term Loan	3,421,556.25	5.000	4.68	16,022,634.69
MB Aerospace ACP Holdings II Corp.	Term Loan	1,000,000.00	6.500	6.18	6,182,850.00
Media General, Inc.	Term Loan B	2,717,813.06	4.000	3.68	10,009,297.83
Medical Specialties Distributors, LLC	Term Loan	3,920,000.00	6.500	6.18	24,236,772.00
Nellson Nutraceutical, LLC	Term Loan A1	2,748,881.29	6.000	5.68	15,621,480.04
Nellson Nutraceutical, LLC	Term Loan A2	1,707,376.22	6.000	5.68	9,702,762.95
Nielsen & Bainbridge, LLC	Term Loan	3,136,746.87	6.000	5.68	17,825,661.95
Nielsen & Bainbridge, LLC	Term Loan	639,596.73	6.000	5.68	3,634,732.28
Novitex Acquisition, LLC	Term Loan B-2	972,650.00	7.500	7.18	6,986,399.05
Otter Products, LLC	Term Loan B	2,754,168.02	5.750	5.43	14,962,981.73
PGX Holdings, Inc.	Term Loan	3,803,571.43	5.750	5.43	20,664,233.04
PSC Industrial Outsourcing, LP	Term Loan (1st Lien)	3,004,650.00	5.750	5.43	16,323,812.75
PlayPower, Inc.	Term Loan (1st Lien)		5.750	5.43	10,811,371.50
riayruwei, IIIC.	renn Loan (ist Lien)	1,990,000.00	0.700	5.43	10,011,371.50





		Principal			Weighted
Issuer	Description	Balance	All-In Rate	Spread	Factor
PrimeLine Utility Services LLC	Term Loan	3,500,000.00	6.500	6.18	21,639,975.00
Ravn Air Group, Inc.	Term Loan (1st Lien)	2,484,375.00	5.500	5.18	12,876,142.97
Rovi Solutions Corporation	Term Loan B	2,962,406.00	3.750	3.43	10,169,495.44
Sandy Creek Energy Associates, L.P.	Term Loan	2,708,991.85	5.000	4.68	12,685,802.48
Stafford Logistics, Inc.	Term Loan	2,854,780.47	7.500	7.18	20,505,459.90
Sun Products Corporation, The	Term Loan B	3,882,654.03	5.500	5.18	20,123,213.44
TPF II Power LLC and TPF II Covert Midco LLC	Term Loan B	2,950,952.96	5.500	5.18	15,294,346.55
TWCC Holding Corp.	Term Loan	822,469.73	5.750	5.43	4,468,354.67
U.S. Shipping Corp	Term Loan B-2	136,363.64	5.250	4.93	672,661.38
U.S. Shipping Corp	Term Loan B-2	1,274,659.09	5.250	4.93	6,287,702.09
US Joiner Holding Company	First Lien Term Loan	3,930,000.00	7.000	6.68	26,263,600.50
Vantiv, LLC	Term Loan B	1,688,506.99	3.750	3.43	5,796,391.22
Verdesian Life Sciences, LLC	Term Loan	3,981,279.12	6.000	5.68	22,625,012.05
Vestcom International, Inc.	Term Loan	2,838,283.96	5.250	4.93	14,000,829.03
Vestcom International, Inc.	Term Loan	143,825.50	5.250	4.93	709,469.62
Weiman Products, LLC	Term Loan	1,724,640.54	6.250	5.93	10,232,033.63
Weiman Products, LLC	Term Loan	3,790,438.91	6.250	5.93	22,488,105.49
Zep Inc	Term Loan	3,482,500.00	5.750	5.43	18,919,900.13
		407 040 000 54			007 004 000 00

187,318,990.54

987,294,082.39

Weighted Average Spread (%)	5.2707
Adjusted Excess Coupon (%)	0.1441
Adjusted Weighted Avg Spread (%)	5.4148
Minimum Weighted Avg Spread (%)	5.3333
Test Result	Passed





Issuer	Description	Principal Balance	Maturity Date	Years to Maturity	Weighted Factor
1A Smart Start LLC	Term Loan	3,000,000.00	02/21/2022	5.94	17,820,000.00
4L Technologies Inc	Term Loan	2,765,000.00	05/08/2020	4.26	11,778,900.00
ANVC Merger Corp	Term Loan	1,891,209.96	02/18/2021	4.99	9,437,137.70
Advanced Lighting Technologies, Inc.	10.500% - 06/2019	3,000,000.00	06/01/2019	3.40	10,200,000.00
Alere Inc.	Term Loan B	2,553,465.88	06/20/2022	6.25	15,959,161.75
American Seafoods Group LLC	First Lien Term Loan	3,990,000.00	08/19/2021	5.46	21,785,400.00
Aristotle Corporation	Term Loan B (1st Lien)	3,980,000.00	06/30/2021	5.33	21,213,400.00
Asurion, LLC	First Lien Term Loan	896,047.64	08/04/2022	6.37	5,707,823.47
Asurion, LLC	New Term Loan B	917,631.51	05/24/2019	3.38	3,101,594.50
Avalign Technologies, Inc.	First Lien Term Loan	2,925,000.00	07/15/2021	5.47	15,999,750.00
BBB Industries US Holdings, Inc.	Term Loan	2,977,500.00	11/03/2021	5.66	16,852,650.00
BarBri, Inc.	Term Loan B	2,731,875.00	07/17/2019	3.52	9,616,200.00
Bellisio Foods, Inc.	Term Loan B	1,936,011.20	08/01/2019	3.49	6,756,679.09
Bestop, Inc.	Revolver	400,000.00	07/30/2020	4.56	1,824,000.00
Bestop, Inc.	Term Loan	1,580,000.00	07/30/2021	4.63	7,315,400.00
CCO Safari III LLC	Term Loan I	1,000,000.00	01/24/2023	6.81	6,810,000.00
CCS Intermediate Holdings, LLC	Term Loan (1st Lien)	2,962,500.00	07/23/2021	5.39	15,967,875.00
CHS/Community Health Systems, Inc.	Term Loan H	1,994,987.47	01/27/2021	4.93	9,835,288.23
CRGT INC.	Term Loan	3,912,341.78	12/18/2020	4.24	16,588,329.15
CT Technologies Intermediate Hldgs, Inc	New Term Loan	2,970,075.00	12/01/2021	5.73	17,018,529.75
Carestream Health, Inc., Onex Carestream Finance LP	Term Loan	1,856,203.16	06/07/2019	3.10	5,754,229.80
Cengage Learning Acquisitions, Inc.	Term Loan	2,979,949.74	03/31/2020	4.15	12,366,791.42
Checkout Holding Corp	Term Loan	985,000.00	04/09/2021	5.12	5,043,200.00
Consolidated Communications, Inc.	Term Loan B	2,962,216.60	12/23/2020	4.84	14,337,128.34
Crowne Group, LLC	Term Loan	3,950,000.00	09/30/2020	4.62	18,249,000.00
DJO Finance LLC	Term Loan	1,496,240.60	06/08/2020	4.33	6,478,721.80
ELO Touch Solutions. Inc.	First Lien Term Loan	1,552,325.66	06/01/2018	2.40	3,725,581.58
FHC Health Systems, Inc. (Beacon Health Vista)	Term Loan	3,877,839.28	12/23/2021	5.79	22,452,689.43
Fender Musical Instruments Corporation	Term Loan	1,427,483.58	04/03/2019	3.16	4,510,848.11
GI Advo Opco, LLC	Term Loan	2,750,000.00	11/23/2021	5.71	15,702,500.00
GI KBS Merger Sub LLC	Term Loan	1,980,000.00	10/29/2021	5.65	11,187,000.00
Getty Images, Inc.	New Term Loan	2,162,866.72	10/18/2019	3.71	8,024,235.53
Global Knowledge Training LLC	Term Loan	2,475,000.00	01/20/2021	4.92	12,177,000.00
Gold Standard Baking, Inc.	Term Loan (1st Lien)	2,487,500.00	04/23/2021	5.16	12,835,500.00
Grande Communications	Term Loan	3,900,092.26	05/29/2020	4.30	16,770,396.72
Grifols Worldwide Operations USA Inc	Term Loan	997,461.93	02/26/2021	5.01	4,997,284.27
Gymboree Corporation, The	New Term Loan	1,421,105.25	02/23/2018	2.13	3,026,954.18
Hargray Communications Group, Inc.	Term Loan	2,895,293.81	06/26/2019	3.41	9,872,951.89





Issuer	Description	Principal Balance	Maturity Date	Years to Maturity	Weighted Factor
Harland Clarke Holdings Corp.	Term Loan B-4	1,425,000.00	08/02/2019	3.41	4,859,250.00
Harland Clarke Holdings Corp.	Term Loan B3	3,281,250.00	05/22/2018	2.30	7,546,875.00
Hoffmaster Group, Inc.	Term Loan	3,940,000.00	05/08/2020	4.24	16,705,600.00
Hunter Defense Technologies, Inc.	Term Loan	2,812,500.00	08/05/2019	3.08	8,662,500.00
Integra Telecom Holdings, Inc	Term Loan	2,962,385.79	08/14/2020	4.50	13,330,736.06
Joerns Healthcare, LLC	Term Loan	3,940,026.46	05/11/2020	4.25	16,745,112.46
Key Safety Systems, Inc.	Term Loan	1,481,250.00	08/27/2021	5.48	8,117,250.00
Kinetic Concepts, Inc.	Term Loan E-1	2,962,216.60	05/04/2018	2.30	6,813,098.18
Landslide Holdings, Inc.	Term Loan	3,421,556.25	02/25/2020	4.05	13,857,302.81
MB Aerospace ACP Holdings II Corp.	Term Loan	1,000,000.00	12/15/2022	6.94	6,940,000.00
Media General, Inc.	Term Loan B	2,717,813.06	07/31/2020	4.56	12,393,227.55
Medical Specialties Distributors, LLC	Term Loan	3,920,000.00	12/02/2019	3.83	15,013,600.00
Nellson Nutraceutical, LLC	Term Loan A1	2,748,881.29	12/23/2021	5.79	15,916,022.67
Nellson Nutraceutical, LLC	Term Loan A2	1,707,376.22	12/23/2021	5.79	9,885,708.31
Nielsen & Bainbridge, LLC	Term Loan	3,776,343.60	08/14/2020	4.50	16,993,546.20
Novitex Acquisition, LLC	Term Loan B-2	972,650.00	07/07/2020	4.25	4,133,762.50
Otter Products, LLC	Term Loan B	2,754,168.02	06/03/2020	4.41	12,145,880.97
PGX Holdings, Inc.	Term Loan	3,803,571.43	09/29/2020	4.38	16,659,642.86
PSC Industrial Outsourcing, LP	Term Loan (1st Lien)	3,004,650.00	12/04/2020	4.79	14,392,273.50
PlayPower, Inc.	Term Loan (1st Lien)	1,990,000.00	06/23/2021	5.32	10,586,800.00
PrimeLine Utility Services LLC	Term Loan	3,500,000.00	11/11/2022	6.62	23,170,000.00
Ravn Air Group, Inc.	Term Loan (1st Lien)	2,484,375.00	08/02/2021	5.02	12,471,562.50
Rovi Solutions Corporation	Term Loan B	2,962,406.00	07/02/2021	5.34	15,819,248.04
Sandy Creek Energy Associates, L.P.	Term Loan	2,708,991.85	11/09/2020	4.73	12,813,531.45
Stafford Logistics, Inc.	Term Loan	2,854,780.47	08/23/2021	5.47	15,615,649.17
Sun Products Corporation, The	Term Loan B	3,882,654.03	03/23/2020	4.13	16,035,361.14
TPF II Power LLC and TPF II Covert Midco LLC	Term Loan B	2,950,952.96	10/01/2021	5.57	16,436,807.99
TWCC Holding Corp.	Term Loan	822,469.73	02/11/2020	4.02	3,306,328.31
U.S. Shipping Corp	Term Loan B-2	1,411,022.73	06/28/2021	5.32	7,506,640.92
US Joiner Holding Company	First Lien Term Loan	3,930,000.00	04/16/2020	4.19	16,466,700.00
Vantiv, LLC	Term Loan B	1,688,506.99	06/13/2021	5.28	8,915,316.91
Verdesian Life Sciences, LLC	Term Loan	3.981.279.12	07/01/2020	3.96	15,765,865,32
Vestcom International, Inc.	Term Loan	2,982,109.46	09/30/2021	5.57	16,610,349.69
Weiman Products, LLC	Term Loan	5,515,079.45	11/22/2018	2.83	15,607,674.84
WireCo WorldGroup Inc.	9.000% - 05/2017	3,000,000.00	05/15/2017	1.35	4,050,000.00
Zep Inc	Term Loan	3,482,500.00	06/27/2022	6.27	21,835,275.00
		193,318,990.54			883,224,632.07

Usbank .	KCAP Senior Funding I, LLC Weighted Average Life Report As of: 1/8/2016 Next Payment: 1/20/2016				
Issuer	Description	Principal Balance	Maturity Date	Years to Maturity	Weighted Factor
	Weighted Average Life Maximum Weighted Average Life Test Result		4.57 5.75 Passed		



KCAP Senior Funding I, LLC Minimum Weighted Average Moody's Recovery Rate Report As of: 1/8/2016 Next Payment: 1/20/2016



Issuer	Description	Principal Balance	Mdy. Def. Prob. Rat.	Mdy. Oblig. Rating	Moody's Recovery	Weighted Factor
1A Smart Start LLC	Term Loan	3,000,000.00	*	*	50.00	150,000,000.00
4L Technologies Inc	Term Loan	2,765,000.00	B2	B2	45.00	124,425,000.00
ANVC Merger Corp	Term Loan	1,891,209.96	B3	B2	50.00	94,560,498.00
Advanced Lighting Technologies, Inc.	10.500% - 06/2019	3,000,000.00	*	*	60.00	180,000,000.00
Alere Inc.	Term Loan B	2,553,465.88	B2	Ba3	60.00	153,207,952.80
American Seafoods Group LLC	First Lien Term Loan	3,990,000.00	B3	B2	50.00	199,500,000.00
Aristotle Corporation	Term Loan B (1st Lien)	3,980,000.00	B3	B3	45.00	179,100,000.00
Asurion, LLC	First Lien Term Loan	896,047.64	B2	Ba3	60.00	53,762,858.40
Asurion, LLC	New Term Loan B	917,631.51	B2	Ba3	60.00	55,057,890.60
Avalign Technologies, Inc.	First Lien Term Loan	2,925,000.00	B3	B3	50.00	146,250,000.00
BBB Industries US Holdings, Inc.	Term Loan	2,977,500.00	B2	B1	50.00	148,875,000.00
BarBri, Inc.	Term Loan B	2,731,875.00	*	*	45.00	122,934,375.00
Bellisio Foods, Inc.	Term Loan B	1,936,011.20	B3	B3	45.00	87,120,504.00
Bestop, Inc.	Revolver	400,000.00	B3	B3	45.00	18,000,000.00
Bestop, Inc.	Term Loan	1,580,000.00	B3	B3	45.00	71,100,000.00
CCO Safari III LLC	Term Loan I	1,000,000.00	Ba3	Ba1	60.00	60,000,000.00
CCS Intermediate Holdings, LLC	Term Loan (1st Lien)	2,962,500.00	Caa1	B3	50.00	148,125,000.00
CHS/Community Health Systems, Inc.	Term Loan H	1,994,987.47	B1	Ba2	60.00	119,699,248.20
CRGT INC.	Term Loan	3,912,341.78	B3	B2	50.00	195,617,089.00
CT Technologies Intermediate Hldgs, Inc	New Term Loan	2,970,075.00	B2	B2	45.00	133,653,375.00
Carestream Health, Inc., Onex Carestream Finance LP	Term Loan	1,856,203.16	B2	B1	50.00	92,810,158.00
Cengage Learning Acquisitions, Inc.	Term Loan	2,979,949.74	B2	B2	45.00	134,097,738.30
Checkout Holding Corp	Term Loan	985,000.00	B3	B1	60.00	59,100,000.00
Consolidated Communications, Inc.	Term Loan B	2,962,216.60	B1	Ba3	50.00	148,110,830.00
Crowne Group, LLC	Term Loan	3,950,000.00	B3	B2	50.00	197,500,000.00
DJO Finance LLC	Term Loan	1,496,240.60	B3	Ba3	60.00	89,774,436.00
ELO Touch Solutions, Inc.	First Lien Term Loan	1,552,325.66	Caa1	B3	50.00	77,616,283.00
FHC Health Systems, Inc. (Beacon Health Vista)	Term Loan	3,877,839.28	B2	B2	45.00	174,502,767.60
Fender Musical Instruments Corporation	Term Loan	1,427,483.58	B2	B2	45.00	64,236,761.10
GI Advo Opco, LLC	Term Loan	2,750,000.00	B3	B3	60.00	165,000,000.00
GI KBS Merger Sub LLC	Term Loan	1,980,000.00	B3	B2	50.00	99,000,000.00
Getty Images, Inc.	New Term Loan	2,162,866.72	Caa1	B3	50.00	108,143,336.00
Global Knowledge Training LLC	Term Loan	2,475,000.00	B2	B3	50.00	123,750,000.00
Gold Standard Baking, Inc.	Term Loan (1st Lien)	2,475,000.00	*	*	45.00	111,937,500.00
Grande Communications	Term Loan	3,900,092.26	B2	B2	45.00	175,504,151.70
Grifols Worldwide Operations USA Inc	Term Loan	997,461.93	Ba2	Ba1	50.00	49,873,096.50
Gymboree Corporation, The	New Term Loan	1,421,105.25	Caa1	B3	50.00	71,055,262.50
Hargray Communications Group, Inc.	Term Loan	2,895,293.81	B2	B2	45.00	130,288,221.45



KCAP Senior Funding I, LLC Minimum Weighted Average Moody's Recovery Rate Report As of: 1/8/2016 Next Payment: 1/20/2016



Issuer	Description	Principal Balance	Mdy. Def. Prob. Rat.	Mdy. Oblig. Rating	Moody's Recovery	Weighted Factor
Harland Clarke Holdings Corp.	Term Loan B-4	1,425,000.00	B2	B1	50.00	71,250,000.00
Harland Clarke Holdings Corp.	Term Loan B3	3,281,250.00	B2	B1	50.00	164,062,500.00
Hoffmaster Group, Inc.	Term Loan	3,940,000.00	B3	B2	50.00	197,000,000.00
Hunter Defense Technologies, Inc.	Term Loan	2,812,500.00	*	*	60.00	168,750,000.00
Integra Telecom Holdings, Inc	Term Loan	2,962,385.79	B3	B2	50.00	148,119,289.50
Joerns Healthcare, LLC	Term Loan	3,940,026.46	*	*	45.00	177,301,190.70
Key Safety Systems, Inc.	Term Loan	1,481,250.00	B1	Ba2	60.00	88,875,000.00
Kinetic Concepts, Inc.	Term Loan E-1	2,962,216.60	B3	Ba3	60.00	177,732,996.00
Landslide Holdings, Inc.	Term Loan	3,421,556.25	B2	B1	50.00	171,077,812.50
MB Aerospace ACP Holdings II Corp.	Term Loan	1,000,000.00	B3	B3	45.00	45,000,000.00
Media General, Inc.	Term Loan B	2,717,813.06	B1	Ba3	50.00	135,890,653.00
Medical Specialties Distributors, LLC	Term Loan	3,920,000.00	B3	B3	45.00	176,400,000.00
Nellson Nutraceutical, LLC	Term Loan A1	2,748,881.29	B2	B1	50.00	137,444,064.50
Nellson Nutraceutical, LLC	Term Loan A2	1,707,376.22	B2	B1	50.00	85,368,811.00
Nielsen & Bainbridge, LLC	Term Loan	3,776,343.60	B2	B1	50.00	188,817,180.00
Novitex Acquisition, LLC	Term Loan B-2	972,650.00	B3	B1	60.00	58,359,000.00
Otter Products, LLC	Term Loan B	2,754,168.02	B1	B1	45.00	123,937,560.90
PGX Holdings, Inc.	Term Loan	3,803,571.43	B2	Ba3	60.00	228,214,285.80
PSC Industrial Outsourcing, LP	Term Loan (1st Lien)	3,004,650.00	B2	B1	50.00	150,232,500.00
PlayPower, Inc.	Term Loan (1st Lien)	1,990,000.00	B3	B2	50.00	99,500,000.00
PrimeLine Utility Services LLC	Term Loan	3,500,000.00	B3	B3	45.00	157,500,000.00
Ravn Air Group, Inc.	Term Loan (1st Lien)	2,484,375.00	*	*	45.00	111,796,875.00
Rovi Solutions Corporation	Term Loan B	2,962,406.00	Ba3	Ba2	50.00	148,120,300.00
Sandy Creek Energy Associates, L.P.	Term Loan	2,708,991.85	B1	Ba3	50.00	135,449,592.50
Stafford Logistics, Inc.	Term Loan	2,854,780.47	Caa1	Caa1	45.00	128,465,121.15
Sun Products Corporation, The	Term Loan B	3,882,654.03	B3	B1	60.00	232,959,241.80
TPF II Power LLC and TPF II Covert Midco LLC	Term Loan B	2,950,952.96	B2	B1	50.00	147,547,648.00
TWCC Holding Corp.	Term Loan	822,469.73	B2	B1	50.00	41,123,486.50
U.S. Shipping Corp	Term Loan B-2	1,411,022.73	B2	B2	45.00	63,496,022.85
US Joiner Holding Company	First Lien Term Loan	3,930,000.00	*	*	45.00	176,850,000.00
Vantiv, LLC	Term Loan B	1,688,506.99	Ba3	Ba3	45.00	75,982,814.55
Verdesian Life Sciences, LLC	Term Loan	3,981,279.12	B3	Bas B3	45.00	179,157,560.40
Vestcom International, Inc.	Term Loan	2,982,109.46	B2	B3	50.00	149,105,473.00
Weiman Products, LLC	Term Loan	5,515,079.45	*	*	45.00	248,178,575.25
WireCo WorldGroup Inc.	9.000% - 05/2017	3,000,000.00	Caa1	Caa2	25.00	75,000,000.00
Zep Inc	Term Loan	3,482,500.00	B3	B2	50.00	174,125,000.00
		193,318,990.54				9,551,479,888.05

Usbank .	KCAP Senior Funding I, LLC Minimum Weighted Average Moody's Recovery Rate Report As of: 1/8/2016 Next Payment: 1/20/2016					
Issuer	Description	Principal Balance	•	Mdy. Oblig. Rating	Moody's Recovery	Weighted Factor
	Result Value Minimum Allowed Test Result		49.5 39.0 Passed			



KCAP Senior Funding I, LLC Minimum Weighted Average S&P Recovery Rate Report As of: 1/8/2016 Next Payment: 1/20/2016



Issue	Description	Principal Balance	Recovery Rating	Class A-1 Notes	Class B-1 Notes	Class C-1 Notes	Class D-1 Notes
1A Smart Start LLC	Term Loan	3,000,000.00		45.00	49.00	53.00	58.00
4L Technologies Inc	Term Loan	2,765,000.00	3	30.00	40.00	46.00	53.00
ANVC Merger Corp	Term Loan	1,891,209.96	2	50.00	60.00	66.00	73.00
Advanced Lighting Technologies, Inc.	10.500% - 06/2019	3,000,000.00		37.00	41.00	44.00	49.00
Alere Inc.	Term Loan B	2,553,465.88	2	50.00	60.00	66.00	73.00
American Seafoods Group LLC	First Lien Term Loan	3,990,000.00	1	65.00	75.00	80.00	85.00
Aristotle Corporation	Term Loan B (1st Lien)	3,980,000.00		45.00	49.00	53.00	58.00
Asurion, LLC	First Lien Term Loan	896,047.64	3	30.00	40.00	46.00	53.00
Asurion, LLC	New Term Loan B	917,631.51	3	30.00	40.00	46.00	53.00
Avalign Technologies, Inc.	First Lien Term Loan	2,925,000.00		45.00	49.00	53.00	58.00
BBB Industries US Holdings, Inc.	Term Loan	2,977,500.00	3	30.00	40.00	46.00	53.00
BarBri, Inc.	Term Loan B	2,731,875.00	2	50.00	60.00	66.00	73.00
Bellisio Foods, Inc.	Term Loan B	1,936,011.20	3	30.00	40.00	46.00	53.00
Bestop, Inc.	Revolver	400,000.00		45.00	49.00	53.00	58.00
Bestop, Inc.	Term Loan	1,580,000.00		45.00	49.00	53.00	58.00
CCO Safari III LLC	Term Loan I	1,000,000.00	1	65.00	75.00	80.00	85.00
CCS Intermediate Holdings, LLC	Term Loan (1st Lien)	2,962,500.00	3	30.00	40.00	46.00	53.00
CHS/Community Health Systems, Inc.	Term Loan H	1,994,987.47	1	65.00	75.00	80.00	85.00
CRGT INC.	Term Loan	3,912,341.78	2	50.00	60.00	66.00	73.00
CT Technologies Intermediate Hldgs, Inc	New Term Loan	2,970,075.00	3	30.00	40.00	46.00	53.00
Carestream Health, Inc., Onex Carestream	Term Loan	1,856,203.16	2	50.00	60.00	66.00	73.00
Finance LP							
Cengage Learning Acquisitions, Inc.	Term Loan	2,979,949.74	2	50.00	60.00	66.00	73.00
Checkout Holding Corp	Term Loan	985,000.00	2	50.00	60.00	66.00	73.00
Consolidated Communications, Inc.	Term Loan B	2,962,216.60	2	50.00	60.00	66.00	73.00
Crowne Group, LLC	Term Loan	3,950,000.00	3	30.00	40.00	46.00	53.00
DJO Finance LLC	Term Loan	1,496,240.60	1	65.00	75.00	80.00	85.00
ELO Touch Solutions, Inc.	First Lien Term Loan	1,552,325.66	2	50.00	60.00	66.00	73.00
FHC Health Systems, Inc. (Beacon Health	Term Loan	3,877,839.28	3	30.00	40.00	46.00	53.00
Vista)							
Fender Musical Instruments Corporation	Term Loan	1,427,483.58	1	65.00	75.00	80.00	85.00
GI Advo Opco, LLC	Term Loan	2,750,000.00		45.00	49.00	53.00	58.00
GI KBS Merger Sub LLC	Term Loan	1,980,000.00	3	30.00	40.00	46.00	53.00
Getty Images, Inc.	New Term Loan	2,162,866.72	4	20.00	26.00	33.00	39.00
Global Knowledge Training LLC	Term Loan	2,475,000.00	3	30.00	40.00	46.00	53.00
Gold Standard Baking, Inc.	Term Loan (1st Lien)	2,487,500.00		45.00	49.00	53.00	58.00



KCAP Senior Funding I, LLC Minimum Weighted Average S&P Recovery Rate Report As of: 1/8/2016 Next Payment: 1/20/2016



Issue	Description	Principal Balance	Recovery Rating	Class A-1 Notes	Class B-1 Notes	Class C-1 Notes	Class D-1 Notes
Grande Communications	Term Loan	3,900,092.26	4	20.00	26.00	33.00	39.00
Grifols Worldwide Operations USA Inc	Term Loan	997,461.93	3	30.00	40.00	46.00	53.00
Gymboree Corporation, The	New Term Loan	1,421,105.25	3	30.00	40.00	46.00	53.00
Hargray Communications Group, Inc.	Term Loan	2,895,293.81	3	30.00	40.00	46.00	53.00
Harland Clarke Holdings Corp.	Term Loan B-4	1,425,000.00	2	50.00	60.00	66.00	73.00
Harland Clarke Holdings Corp.	Term Loan B3	3,281,250.00	2	50.00	60.00	66.00	73.00
Hoffmaster Group, Inc.	Term Loan	3,940,000.00	3	30.00	40.00	46.00	53.00
Hunter Defense Technologies, Inc.	Term Loan	2,812,500.00		45.00	49.00	53.00	58.00
Integra Telecom Holdings, Inc	Term Loan	2,962,385.79	3	30.00	40.00	46.00	53.00
Joerns Healthcare, LLC	Term Loan	3,940,026.46	3	30.00	40.00	46.00	53.00
Key Safety Systems, Inc.	Term Loan	1,481,250.00	3	30.00	40.00	46.00	53.00
Kinetic Concepts, Inc.	Term Loan E-1	2,962,216.60	1	65.00	75.00	80.00	85.00
Landslide Holdings, Inc.	Term Loan	3,421,556.25	3	30.00	40.00	46.00	53.00
MB Aerospace ACP Holdings II Corp.	Term Loan	1,000,000.00		45.00	49.00	53.00	58.00
Media General, Inc.	Term Loan B	2,717,813.06	1	65.00	75.00	80.00	85.00
Medical Specialties Distributors, LLC	Term Loan	3,920,000.00	3	30.00	40.00	46.00	53.00
Nellson Nutraceutical, LLC	Term Loan A1	2,748,881.29	3	30.00	40.00	46.00	53.00
Nellson Nutraceutical, LLC	Term Loan A2	1,707,376.22	3	30.00	40.00	46.00	53.00
Nielsen & Bainbridge, LLC	Term Loan	3,776,343.60	3	30.00	40.00	46.00	53.00
Novitex Acquisition, LLC	Term Loan B-2	972,650.00	3	30.00	40.00	46.00	53.00
Otter Products, LLC	Term Loan B	2,754,168.02	3	30.00	40.00	46.00	53.00
PGX Holdings, Inc.	Term Loan	3,803,571.43	2	50.00	60.00	66.00	73.00
PSC Industrial Outsourcing, LP	Term Loan (1st Lien)	3,004,650.00	2	50.00	60.00	66.00	73.00
PlayPower, Inc.	Term Loan (1st Lien)	1,990,000.00	3	30.00	40.00	46.00	53.00
PrimeLine Utility Services LLC	Term Loan	3,500,000.00	2	50.00	60.00	66.00	73.00
Ravn Air Group, Inc.	Term Loan (1st Lien)	2,484,375.00		45.00	49.00	53.00	58.00
Rovi Solutions Corporation	Term Loan B	2,962,406.00	2	50.00	60.00	66.00	73.00
Sandy Creek Energy Associates, L.P.	Term Loan	2,708,991.85	1	65.00	75.00	80.00	85.00
Stafford Logistics, Inc.	Term Loan	2,854,780.47	3	30.00	40.00	46.00	53.00
Sun Products Corporation, The	Term Loan B	3,882,654.03	3	30.00	40.00	46.00	53.00
TPF II Power LLC and TPF II Covert Midco	Term Loan B	2,950,952.96	2	50.00	60.00	66.00	73.00
LLC							
TWCC Holding Corp.	Term Loan	822,469.73	2	50.00	60.00	66.00	73.00
U.S. Shipping Corp	Term Loan B-2	1,411,022.73	2	50.00	60.00	66.00	73.00
US Joiner Holding Company	First Lien Term Loan	3,930,000.00		45.00	49.00	53.00	58.00
Vantiv, LLC	Term Loan B	1,688,506.99	2	50.00	60.00	66.00	73.00



KCAP Senior Funding I, LLC Minimum Weighted Average S&P Recovery Rate Report As of: 1/8/2016 Next Payment: 1/20/2016



Issue	Description	Principal Balance	Recovery Rating	Class A-1 Notes	Class B-1 Notes	Class C-1 Notes	Class D-1 Notes
			_				
Verdesian Life Sciences, LLC	Term Loan	3,981,279.12	2	50.00	60.00	66.00	73.00
Vestcom International, Inc.	Term Loan	2,982,109.46	3	30.00	40.00	46.00	53.00
Weiman Products, LLC	Term Loan	5,515,079.45		45.00	49.00	53.00	58.00
WireCo WorldGroup Inc.	9.000% - 05/2017	3,000,000.00		8.00	8.00	8.00	8.00
Zep Inc	Term Loan	3,482,500.00	2	50.00	60.00	66.00	73.00
		193,318,990.54					

	Result Value	Minimum Allowed	Test Result
Weighted Average S&P Recovery A-1	40.9	35.0	Passed
Weighted Average S&P Recovery B-1	49.5	39.0	Passed
Weighted Average S&P Recovery C-1	54.9	44.0	Passed
Weighted Average S&P Recovery D-1	61.2	48.7	Passed



KCAP Senior Funding I, LLC S&P CDO Monitor As of: 1/8/2016 Next Payment: 1/20/2016



Class Name	Scenario Default Rate	Break-Even Default Rate	Current Result	Pass/Fail
A-1 (AAA)	77,250,000.00	70.09	98.55	Pass
B-1 (AA)	9,000,000.00	62.23	100	Pass
C-1 (A) D-1 (BBB)	10,000,000.00 9,000,000.00	55.49 49.25	99.37 98.84	Pass Pass



KCAP Senior Funding I, LLC Confirmation Pursuant to Section 10.6(a)(xviii) As of: 1/8/2016 Next Payment: 1/20/2016











DISCLAIMER

The information contained in this report is for general information only and has been obtained primarily from third party providers. The information is believed to be reliable, but is not guaranteed as to accuracy or completeness. U.S. Bank is not responsible for and does not guarantee the products, services or performance of its affiliates or third party providers. This information is not intended to serve as a recommendation or solicitation for the purchase or sale of any particular product or service. It is not intended to be a forecast of future events or guarantee of future results and should not be used as a primary basis of investment decisions.